# Foreign Trade Statistics Third Quarter, 2016-2017





#### A note to the reader

The following report presents the trade statistics for the third quarter of 2017.

- Due to lack of information in the third quarter of 2017, the weight and value of some components of
  mineral products are derived from the actual amount of excises and import duties paid and an
  extrapolated average estimate based on past actual outcomes.
- To stay in accordance with the international classification some commodity codes were revised and were
  returned to their original classification. Namely, code 9619 belonging to section 20 was returned to code
  4818 in section 10, while chapter 95 "Toys and games" belonging to section 21 was returned to section
  20.
- Import to the free circulation area of Aruba, in terms of value, registered a decrease of -1.2% in the third quarter of 2017 (Afl. 474.5 mln) compared to the same period in 2016 (Afl. 480.2 mln). The largest decrease is observed for the section "Miscellaneous manufactured articles" (Afl. -4.4 mln), which was mainly caused by a decrease in the category "Furniture, mattresses, articles for lighting and prefabricated buildings" (Afl. -3.8 mln). The largest increase is seen for the section "Live animals and other animal products" (Afl. 6.3 mln), which was mainly caused by an increase in the category "Meat" (Afl. 2.7 mln).
- Export from the free circulation area of Aruba, in terms of value, registered an increase of 15.7% in the third quarter of 2017 (Afl. 23.6 mln) compared to the same period in 2016 (Afl. 20.4 mln). The largest increase is observed for the section "Base metals and derivated works" (Afl. 6.3 mln), which was mainly caused by an increase in the category "Iron and steel" (Afl. 5.9 mln). The largest decrease is seen for the section "Machinery and electro technical equipment (new & renewed)" (Afl. -0.9 mln), which was mainly caused by a decrease in the category "Reactors, machinery and mechanical appliances" (Afl. -1.8 mln).

This report is divided in 7 sections. An overview of the total imports and exports of goods to and from Aruba and by large and other companies is presented in section A. Sections B and E provide the total imports and exports by "sections". The imports and exports by type of transportation and by region are indicated in sections C and F. Sections D and G present the total imports and exports by country and by sections.

For other specific information contact us at CBS or visit www.cbs.aw.

#### **Contact information:**

Central Bureau of Statistics L.G. Smith Boulevard 160 Oranjestad - Aruba

Phone: 524-7434 Fax: 583-8057

E-mail: Mhelder@cbs.aw

#### **Preface**

The Foreign Trade Statistics (FTS), third quarter 2017, publication contains information on Imports to Aruba, Imports to the Free Zone Aruba, Exports from Aruba and Exports from the Free Zone Aruba. Comparisons are made for the quarters of 2015, 2016 and 2017 and should still be considered as provisional. The CBS developed a system which made it possible to process the Foreign Trade data according to General Trade System.

The 1st of March 2014, the Customs Department implemented a new program that reformed the Customs clearance process, "ASYCUDA" (Automated SYstem for CUstoms DAtay). This is a computerized customs management system designed by UNCTAD to assist customs authorities all over the world to automate and control their core processes. This system takes into account the international Harmonized Commodity Description and coding System (generally referred to as "Harmonized System or simply "HS") and standards developed by ISO (International Organization for Standardization), WCO (World Customs Organization) and the United Nations. It also generates trade data that can be used for statistical economic analysis and which can support government projections and planning.

The system is used by more than 170 countries and economies as a basis for their Customs tariffs and for the collection of international trade statistics. Over 98 % of the merchandise in international trade is classified in terms of the HS. The Harmonized System comprises of 97 Chapters and is arranged in 21 Sections. The pattern of arrangement of goods in the HS is in the increasing degree of manufacture: raw materials, unworked products, semi-finished products, finished products. The HS is thus a universal economic language and code for goods, and an indispensable tool for international trade.

Since January 2009, the CBS has been processing trade data according to the Harmonized System. In order to facilitate comparisons in time, a link was established between the ASYCUDA-classification and the Harmonized System. Since the introduction of the Harmonized system codification, in 2009, it has become possible to publish part of the mineral fuels import and export. Import of Crude oil and butane is excluded from the trade elements of mineral fuels. The export of crude oil, kerosene, gasoline, gas, propane and butane is also excluded from the trade elements of mineral fuels. Before 2009 all mineral fuels were excluded.

Special thanks go to our data-supplier and supporter, namely the department of Duty and Taxes.

For further inquiry on definitions and methodology we refer to the Aruba Foreign Trade Statistics Procedure and Definitions, which is available upon request at the Central Bureau of Statistics.

The Central Bureau of Statistics trusts that this publication will provide all the users with relevant information. For comments and further information, feel free to contacts us.

The Director of the Central Bureau of Statistics

Mr. Marlon Faarup

Oranjestad, December 2017

#### **COPYRIGHT RESERVED**

Use of the contents of this Publication is allowed, provided the source is stated clearly

The Foreign Trade Publication (FTS) is mainly a product of the Business Statistics division consisting of:

Mrs. Miriam G. Boekhoudt-Helder

Mrs. Jo-anne Croes-Tromp

Mr. Leonardo da Silva Menezes

For subscriptions contact:
Mrs. Miriam G. Boekhoudt-Helder
Tel: 297-5247434 or fax: 297-5838057
Or write to: Central Bureau of Statistics
L.G. Smith Boulevard 160, Aruba
e-mail: cbs@setarnet.aw

website: www.cbs.aw
Afl. 15.00 or \$8.00 per copy

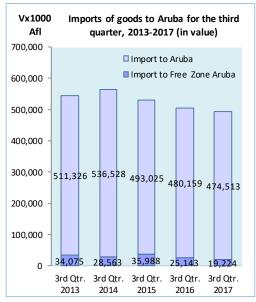
| Tal  | e of Contents  | Page     |
|------|--|----------|
| Pre  | ce   | ii       |
| 1.a. | mport and Export tables  |          |
|      | Total Imports of goods to Aruba by quarter, 2013-2017 (in value and weight)  | 1        |
|      | Total Exports of goods from Aruba by quarter, 2013-2017 (in value and weight)  | 2        |
|      | Total Imports of goods to Aruba by "Large companies" and by "Other companies" for the third quarter, 2016-2017 (in value and weight)   | 3        |
|      | Total Exports of goods from Aruba by "Large companies" and by "Other companies" for the third quarter, 2016-2017 (in value and weight) | 3        |
| b.   | mport tables by section  |          |
|      | . Imports of goods to Aruba by section for the third quarter, 2016-2017 (in value)   | 4        |
|      | Imports of goods to Aruba by section for the third quarter, 2016-2017 (by weight)  | 5        |
| c.   | mport tables by type of transportation and region  |          |
|      | . Imports of goods to Aruba by type of transportation and region for the third quarter, 2016-2017 (in value)                           | 6        |
|      | Imports of goods to Aruba by type of transportation and region for the third quarter, 2016-2017 (by weight)                            | 7        |
| d.   | mport tables by section and country  |          |
|      | . Imports of goods to Aruba by the most important countries for the third quarter, 2016-2017 (in value)                                | 8        |
|      | . Imports of goods to Aruba by the most important countries for the third quarter, 2016-2017 (by weight)                               | 9        |
|      | . Imports of goods to Aruba by the most important countries by section for the third quarter, 2016 (in value)                          | 10       |
|      | Imports of goods to Aruba by the most important countries by section for the third quarter, 2017 (in value)                            |          |
|      | Imports of goods to Aruba by the most important countries by section for the third quarter, 2016 (by weight)                           |          |
|      | Imports of goods to Aruba by the most important countries by section for the third quarter, 2017 (by weight)                           |          |
|      | . Imports of goods to Free Zone Aruba by the most important countries by section for the third quarter, 2016 (in value)                |          |
|      | Imports of goods to Free Zone Aruba by the most important countries by section for the third quarter, 2017 (in value)                  |          |
|      | Imports of goods to Free Zone Aruba by the most important countries by section for the third quarter, 2016 (by weight)                 | 13<br>13 |
|      |  |          |
| e.   | export tables by section   |          |
|      | Exports of goods from Aruba by section for the third quarter, 2016-2017 (in value)   |          |
|      | Exports of goods from Aruba by section for the third quarter, 2016-2017 (by weight)  | 15       |
| f.   | export tables by type of transportation and region   |          |
|      | Exports of goods from Aruba by type of transportation and region for the third quarter, 2016-2017 (in value)                           | 16       |
|      | Exports of goods from Aruba by type of transportation and region for the third quarter, 2016-2017 (by weight)                          | 17       |
| g.   | export tables by section and country   |          |
|      | Exports of goods from Aruba by the most important countries for the third quarter, 2016-2017 (in value)                                |          |
|      | Exports of goods from Aruba by the most important countries for the third quarter, 2016-2017 (by weight)                               |          |
|      | Exports of goods from Aruba by the most important countries by section for the third quarter, 2016 (in value)                          | 20       |
|      | Exports of goods from Aruba by the most important countries by section for the third quarter, 2017 (in value)                          | 20       |
|      | Exports of goods from Aruba by the most important countries by section for the third quarter, 2010 (by weight).                        |          |
|      | Exports of goods from Free Zone Aruba by the most important countries by section for the third quarter, 2016 (in value)                |          |
|      | Exports of goods from Free Zone Aruba by the most important countries by section for the third quarter, 2017 (in value)                |          |
|      | Exports of goods from Free Zone Aruba by the most important countries by section for the third quarter, 2016 (by weight)               |          |
|      | 0. Exports of goods from Free Zone Aruba by the most important countries by section for the third quarter, 2017 (by weight)            | 23       |
|      | I. Explanatory Notes   | 25       |
|      | II. Annex Commodity Group Codes  | 26       |
|      | V. Annex Total Import of goods to Aruba, 2007-2017, in value and by weight   | 28       |
|      | V. Annex Total Export of goods from Aruba, 2007-2017, in value and by weight   | 29       |

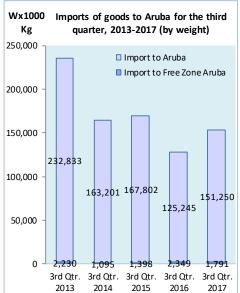


#### 1.a. Import and Export tables

1.a.1. Total Imports of goods to Aruba by quarter, 2013-2017 (in value and weight)

|                | V x1000 Afl. (in value)                   |           |              | W x1000 kg (by weight) |                                 |              |  |
|----------------|---|-----------|--------------|------------------------|---------------------------------|--------------|--|
|                | Import to Import to Free Zone Aruba Aruba |           | Total Import | Import to<br>Aruba     | Import to<br>Free Zone<br>Aruba | Total Import |  |
| 1st Qtr. 2013  | 487,526.3                                 | 64,847.6  | 552,373.9    | 184,251.7              | 3,486.1                         | 187,737.7    |  |
| 2nd Qtr. 2013  | 480,580.1                                 | 87,018.7  | 567,598.8    | 120,976.0              | 4,186.9                         | 125,162.9    |  |
| 3rd Qtr. 2013  | 511,326.4                                 | 34,074.7  | 545,401.0    | 232,832.6              | 2,229.6                         | 235,062.2    |  |
| 4th Qtr. 2013  | 603,171.1                                 | 63,769.6  | 666,940.7    | 185,958.9              | 3,156.9                         | 189,115.8    |  |
| Total 2013     | 2,082,603.9                               | 249,710.6 | 2,332,314.5  | 724,019.2              | 13,059.5                        | 737,078.7    |  |
| 1st Qtr. 2014  | 482,261.3                                 | 48,378.2  | 530,639.4    | 195,550.6              | 2,381.1                         | 197,931.7    |  |
| 2nd Qtr. 2014  | 472,825.4                                 | 45,150.5  | 517,975.8    | 178,360.3              | 1,911.2                         | 180,271.5    |  |
| 3rd Qtr. 2014  | 536,528.4                                 | 28,562.8  | 565,091.2    | 163,201.3              | 1,094.8                         | 164,296.0    |  |
| 4th Qtr. 2014  | 615,543.0                                 | 28,935.0  | 644,478.0    | 181,145.8              | 1,520.0                         | 182,665.8    |  |
| Total 2014     | 2,107,158.1                               | 151,026.4 | 2,258,184.5  | 718,258.0              | 6,907.0                         | 725,165.0    |  |
| 1st Qtr. 2015  | 466,417.2                                 | 47,473.7  | 513,890.9    | 124,467.0              | 1,755.6                         | 126,222.6    |  |
| 2nd Qtr. 2015  | 466,576.0                                 | 18,329.0  | 484,905.0    | 134,459.3              | 1,090.3                         | 135,549.6    |  |
| 3rd Qtr. 2015  | 493,025.3                                 | 35,988.0  | 529,013.3    | 167,801.9              | 1,397.8                         | 169,199.7    |  |
| 4th. Qtr. 2015 | 540,965.1                                 | 17,169.8  | 558,134.9    | 133,806.0              | 1,269.8                         | 135,075.8    |  |
| Total 2015     | 1,966,983.6                               | 118,960.5 | 2,085,944.1  | 560,534.3              | 5,513.5                         | 566,047.8    |  |
| 1st Qtr. 2016  | 448,421.1                                 | 11,929.5  | 460,350.5    | 158,618.3              | 1,135.5                         | 159,753.8    |  |
| 2nd Qtr. 2016  | 451,647.1                                 | 17,862.1  | 469,509.2    | 149,181.8              | 1,610.5                         | 150,792.3    |  |
| 3rd Qtr. 2016  | 480,159.4                                 | 25,143.2  | 505,302.6    | 125,245.3              | 2,349.3                         | 127,594.6    |  |
| 4th Qtr. 2016  | 561,671.0                                 | 25,762.2  | 587,433.2    | 164,218.4              | 2,330.9                         | 166,549.3    |  |
| Total 2016     | 1,941,898.5                               | 80,697.0  | 2,022,595.6  | 597,263.7              | 7,426.2                         | 604,689.9    |  |
| 1st Qtr. 2017  | 480,593.8                                 | 22,938.3  | 503,532.1    | 150,209.3              | 1,748.7                         | 151,958.0    |  |
| 2nd Qtr. 2017  | 481,031.2                                 | 19,761.1  | 500,792.3    | 149,928.8              | 1,646.6                         | 151,575.3    |  |
| 3rd Qtr. 2017  | 474,513.3                                 | 19,224.3  | 493,737.5    | 151,249.8              | 1,791.2                         | 153,041.0    |  |
| 4th Qtr. 2017  |   |           |              |                        |                                 |              |  |
| Total 2017     | 1,436,138.3                               | 61,923.6  | 1,498,061.9  | 451,387.9              | 5,186.5                         | 456,574.4    |  |

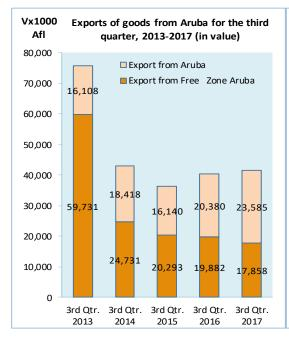


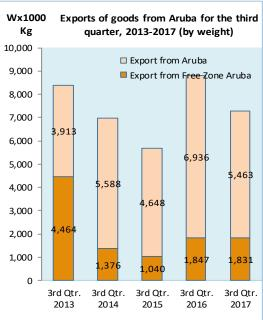




#### 1.a.2. Total Exports of goods from Aruba by quarter, 2013-2017 (in value and weight)

|                | V x1                 | .000 Afl. (in val                 | ue)                          | W x1000 kg (by weight) |                                   |              |  |
|----------------|----------------------|-----------------------------------|------------------------------|------------------------|-----------------------------------|--------------|--|
|                | Export from<br>Aruba | Export from<br>Free Zone<br>Aruba | ree Zone <b>Total Export</b> |                        | Export from<br>Free Zone<br>Aruba | Total Export |  |
| 1st Qtr. 2013  | 24,601.7             | 47,739.3                          | 72,341.0                     | 5,949.8                | 4,402.7                           | 10,352.5     |  |
| 2nd Qtr. 2013  | 19,923.6             | 55,797.4                          | 75,721.0                     | 4,098.5                | 4,200.8                           | 8,299.2      |  |
| 3rd Qtr. 2013  | 16,107.5             | 59,731.4                          | 75,838.9                     | 3,912.5                | 4,464.0                           | 8,376.5      |  |
| 4th Qtr. 2013  | 15,579.8             | 60,812.1                          | 76,391.9                     | 3,483.9                | 3,983.3                           | 7,467.1      |  |
| Total 2013     | 76,212.6             | 224,080.2                         | 300,292.7                    | 17,444.6               | 17,050.7                          | 34,495.3     |  |
| 1st Qtr. 2014  | 10,879.6             | 20,382.9                          | 31,262.5                     | 2,661.8                | 2,336.9                           | 4,998.7      |  |
| 2nd Qtr. 2014  | 18,424.7             | 44,993.8                          | 63,418.5                     | 4,973.5                | 1,620.7                           | 6,594.2      |  |
| 3rd Qtr. 2014  | 18,418.3             | 24,731.0                          | 43,149.3                     | 5,587.9                | 1,375.7                           | 6,963.6      |  |
| 4th Qtr. 2014  | 13,712.3             | 46,851.6                          | 60,563.9                     | 4,852.6                | 1,798.0                           | 6,650.7      |  |
| Total 2014     | 61,434.9             | 136,959.3                         | 198,394.2                    | 18,075.8               | 7,131.4                           | 25,207.2     |  |
| 1st Qtr. 2015  | 12,575.1             | 21,680.7                          | 34,255.8                     | 2,798.8                | 1,239.3                           | 4,038.1      |  |
| 2nd Qtr. 2015  | 15,413.5             | 20,096.6                          | 35,510.1                     | 2,668.6                | 1,022.6                           | 3,691.2      |  |
| 3rd Qtr. 2015  | 16,140.0             | 20,293.3                          | 36,433.3                     | 4,648.0                | 1,039.9                           | 5,688.0      |  |
| 4th. Qtr. 2015 | 13,198.0             | 22,817.8                          | 36,015.8                     | 1,621.9                | 1,547.4                           | 3,169.3      |  |
| Total 2015     | 57,326.7             | 84,888.4                          | 142,215.1                    | 11,737.3               | 4,849.2                           | 16,586.6     |  |
| 1st Qtr. 2016  | 14,826.0             | 19,188.8                          | 34,014.8                     | 2,243.6                | 1,452.3                           | 3,695.9      |  |
| 2nd Qtr. 2016  | 27,959.3             | 17,432.9                          | 45,392.2                     | 4,175.4                | 1,449.9                           | 5,625.3      |  |
| 3rd Qtr. 2016  | 20,379.7             | 19,881.9                          | 40,261.6                     | 6,936.5                | 1,846.5                           | 8,783.0      |  |
| 4th Qtr. 2016  | 19,221.9             | 29,599.8                          | 48,821.7                     | 3,770.9                | 2,747.4                           | 6,518.3      |  |
| Total 2016     | 82,386.9             | 86,103.4                          | 168,490.3                    | 17,126.3               | 7,496.1                           | 24,622.4     |  |
| 1st Qtr. 2017  | 18,547.4             | 15,885.6                          | 34,433.0                     | 4,498.0                | 1,506.2                           | 6,004.1      |  |
| 2nd Qtr. 2017  | 24,894.5             | 16,658.7                          | 41,553.2                     | 4,109.3                | 1,622.7                           | 5,732.0      |  |
| 3rd Qtr. 2017  | 23,584.9             | 17,858.1                          | 41,443.0                     | 5,463.3                | 1,831.1                           | 7,294.3      |  |
| 4th Qtr. 2017  |                      |                                   |                              |                        |                                   |              |  |
| Total 2017     | 67,026.7             | 50,402.4                          | 117,429.1                    | 14,070.6               | 4,959.9                           | 19,030.5     |  |



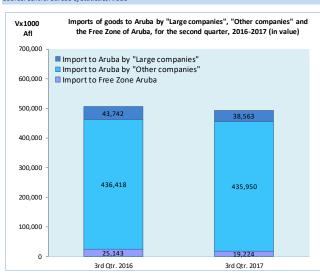


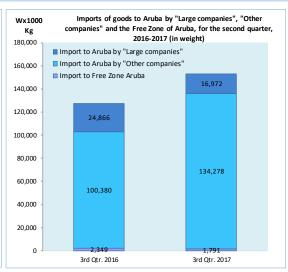


#### 1.a.3. Total Imports of goods to Aruba by "Large companies" and by "Other companies" for the third quarter, 2016-2017 (in value & weight)

|               | V x1000 Afl. (in value)                 |   |                              |              | W x1000 kg (by weight)                  |   |                              |              |
|---------------|---|---|------------------------------|--------------|---|---|------------------------------|--------------|
|               | Import to Aruba by<br>"Large companies" | Import to Aruba by<br>"Other companies" | Import to Free<br>Zone Aruba | Total Import | Import to Aruba by<br>"Large companies" | Import to Aruba by<br>"Other companies" | Import to Free<br>Zone Aruba | Total Import |
| 3rd Qtr. 2016 | 43,741.8                                | 436,417.6                               | 25,143.2                     | 505,302.6    | 24,865.7                                | 100,379.6                               | 2,349.3                      | 127,594.6    |
| 3rd Qtr. 2017 | 38,563.4                                | 435,949.9                               | 19,224.3                     | 493,737.5    | 16,971.9                                | 134,277.9                               | 1,791.2                      | 153,041.0    |

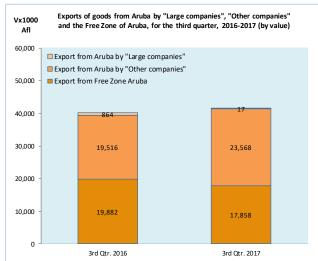
Source: Central Bureau of Statistics Aruba

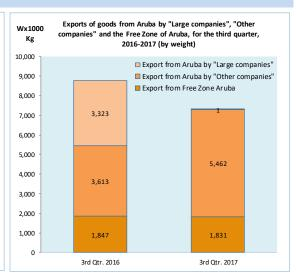




#### 1.a.4. Total exports of goods from Aruba by "Large companies" and by "Other companies" for the third quarter, 2016-2017 (in value & weight)

|               | V x1000 Afl. (in value)                   |   |                                |              | W x1000 kg (by weight)                    |  |                                |              |
|---------------|---|---|--------------------------------|--------------|---|--|--------------------------------|--------------|
|               | Export from Aruba by<br>"Large companies" | Export from Aruba by<br>"Other companies" | Export from Free<br>Zone Aruba | Total Export | Export from Aruba by<br>"Large companies" | Export from Aruba by "Other companies" | Export from Free<br>Zone Aruba | Total Export |
| 3rd Qtr. 2016 | 864.0                                     | 19,515.8                                  | 19,881.9                       | 40,261.6     | 3,323.3                                   | 3,613.2                                | 1,846.5                        | 8,783.0      |
| 3rd Qtr. 2017 | 16.7                                      | 23,568.2                                  | 17,858.1                       | 41,443.0     | 1.4                                       | 5,461.9                                | 1,831.1                        | 7,294.3      |

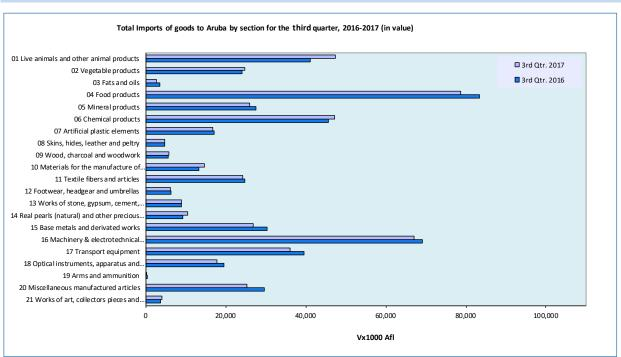




#### 1.b. Import tables by section

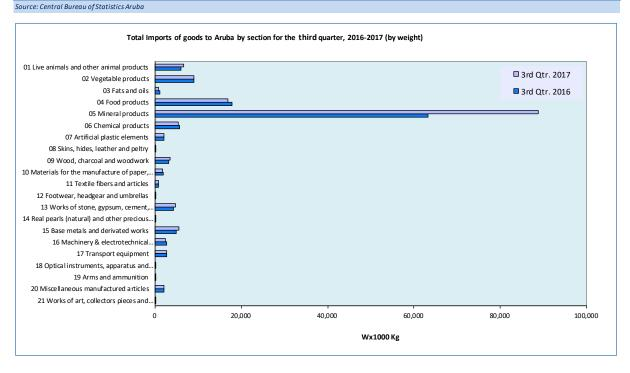
#### 1.b.1. Imports of goods to Aruba by section for the third quarter, 2016-2017 (in value)

|   | V x1000 Afl. (in value) |                              |              |                 |                              |              |  |
|---|-------------------------|------------------------------|--------------|-----------------|------------------------------|--------------|--|
|   |                         | 3rd Qtr. 2016                |              |                 | 3rd Qtr. 2017                |              |  |
|   | Import to Aruba         | Import to Free<br>Zone Aruba | Total Import | Import to Aruba | Import to Free<br>Zone Aruba | Total Import |  |
| 01 Live animals and other animal products                 | 40,958.0                |                              | 40,958.0     | 47,228.2        |                              | 47,228.2     |  |
| 02 Vegetable products                                     | 23,873.7                | 53.1                         | 23,926.8     | 24,700.4        |                              | 24,700.4     |  |
| 03 Fats and oils  | 3,433.3                 |                              | 3,433.3      | 2,494.4         |                              | 2,494.4      |  |
| 04 Food products  | 64,055.4                | 19,396.8                     | 83,452.2     | 63,198.5        | 15,517.2                     | 78,715.7     |  |
| 05 Mineral products                                       | 27,420.2                |                              | 27,420.2     | 25,889.3        |                              | 25,889.3     |  |
| 06 Chemical products                                      | 45,396.6                | 113.5                        | 45,510.1     | 47,172.4        |                              | 47,172.4     |  |
| 07 Artificial plastic elements                            | 17,050.0                | 13.4                         | 17,063.4     | 16,589.5        | 100.3                        | 16,689.8     |  |
| 08 Skins, hides, leather and peltry                       | 4,527.3                 | 16.3                         | 4,543.6      | 4,616.9         | 14.3                         | 4,631.2      |  |
| 09 Wood, charcoal and woodwork                            | 5,524.9                 |                              | 5,524.9      | 5,741.4         |                              | 5,741.4      |  |
| 10 Materials for the manufacture of paper, paperwork      | 13,221.6                | 0.4                          | 13,222.0     | 14,514.8        | 31.3                         | 14,546.1     |  |
| 11 Textile fibers and articles                            | 24,510.8                | 137.3                        | 24,648.1     | 23,788.8        | 289.0                        | 24,077.8     |  |
| 12 Footwear, headgear and umbrellas                       | 6,057.9                 | 165.5                        | 6,223.4      | 5,854.2         | 241.4                        | 6,095.6      |  |
| 13 Works of stone, gypsum, cement, asbestos               | 8,829.4                 | 3.7                          | 8,833.1      | 8,884.7         |                              | 8,884.7      |  |
| 14 Real pearls (natural) and other precious stones        | 9,224.5                 |                              | 9,224.5      | 10,381.4        |                              | 10,381.4     |  |
| 15 Base metals and derivated works                        | 25,060.4                | 5,090.5                      | 30,150.9     | 23,773.8        | 3,006.1                      | 26,780.0     |  |
| 16 Machinery & electrotechnical equipment (new & renewed) | 68,894.9                | 126.0                        | 69,020.8     | 66,892.9        | 14.8                         | 66,907.7     |  |
| 17 Transport equipment                                    | 39,438.6                |                              | 39,438.6     | 35,987.0        | 4.9                          | 35,991.9     |  |
| 18 Optical instruments, apparatus and equipment           | 19,409.7                | 10.6                         | 19,420.3     | 17,629.2        | 2.2                          | 17,631.4     |  |
| 19 Arms and ammunition                                    | 191.1                   |                              | 191.1        | 94.2            |                              | 94.2         |  |
| 20 Miscellaneous manufactured articles                    | 29,546.1                | 16.2                         | 29,562.3     | 25,187.8        | 2.8                          | 25,190.6     |  |
| 21 Works of art, collectors pieces and antiques           | 3,535.0                 |                              | 3,535.0      | 3,893.5         |                              | 3,893.5      |  |
| Total   | 480,159.4               | 25,143.2                     | 505,302.6    | 474,513.3       | 19,224.3                     | 493,737.5    |  |





| 1.b.2. Imports of goods to Aruba by section for the third quarter, 2016-2017 (by weight) |                        |                              |              |                 |                              |              |  |  |  |  |
|--|------------------------|------------------------------|--------------|-----------------|------------------------------|--------------|--|--|--|--|
|  | W x1000 kg (by weight) |                              |              |                 |                              |              |  |  |  |  |
|  |                        | 3rd Qtr. 2016                |              |                 | 3rd Qtr. 2017                |              |  |  |  |  |
|  | Import to Aruba        | Import to Free<br>Zone Aruba | Total Import | Import to Aruba | Import to Free<br>Zone Aruba | Total Import |  |  |  |  |
| 01 Live animals and other animal products  | 6,017.1                |                              | 6,017.1      | 6,579.1         |                              | 6,579.1      |  |  |  |  |
| 02 Vegetable products  | 8,867.8                | 39.0                         | 8,906.9      | 9,005.0         |                              | 9,005.0      |  |  |  |  |
| 03 Fats and oils   | 1,100.1                |                              | 1,100.1      | 683.1           |                              | 683.1        |  |  |  |  |
| 04 Food products   | 16,639.5               | 1,161.2                      | 17,800.7     | 15,735.0        | 1,097.7                      | 16,832.6     |  |  |  |  |
| 05 Mineral products  | 63,214.4               |                              | 63,214.4     | 88,909.3        |                              | 88,909.3     |  |  |  |  |
| 06 Chemical products   | 5,543.0                | 37.9                         | 5,580.9      | 5,368.3         |                              | 5,368.3      |  |  |  |  |
| 07 Artificial plastic elements   | 2,096.7                | 1.1                          | 2,097.8      | 2,015.5         | 8.1                          | 2,023.7      |  |  |  |  |
| 08 Skins, hides, leather and peltry  | 129.2                  | 0.3                          | 129.5        | 114.3           | 0.2                          | 114.5        |  |  |  |  |
| 09 Wood, charcoal and woodwork   | 3,162.8                |                              | 3,162.8      | 3,410.6         |                              | 3,410.6      |  |  |  |  |
| 10 Materials for the manufacture of paper, paperwork                                     | 1,795.3                | 0.1                          | 1,795.4      | 1,764.8         | 2.1                          | 1,766.9      |  |  |  |  |
| 11 Textile fibers and articles   | 762.2                  | 2.3                          | 764.5        | 683.6           | 9.1                          | 692.7        |  |  |  |  |
| 12 Footwear, headgear and umbrellas  | 200.8                  | 2.8                          | 203.6        | 135.4           | 3.5                          | 138.9        |  |  |  |  |
| 13 Works of stone, gypsum, cement, asbestos  | 4,202.2                | 0.1                          | 4,202.3      | 4,652.7         |                              | 4,652.7      |  |  |  |  |
| 14 Real pearls (natural) and other precious stones                                       | 18.1                   |                              | 18.1         | 13.3            |                              | 13.3         |  |  |  |  |
| 15 Base metals and derivated works   | 3,817.8                | 1,099.3                      | 4,917.1      | 4,837.2         | 669.9                        | 5,507.1      |  |  |  |  |
| 16 Machinery & electrotechnical equipment (new & renewed)                                | 2,582.0                | 4.7                          | 2,586.7      | 2,390.8         | 0.1                          | 2,390.9      |  |  |  |  |
| 17 Transport equipment   | 2,731.8                |                              | 2,731.8      | 2,680.2         | 0.4                          | 2,680.7      |  |  |  |  |
| 18 Optical instruments, apparatus and equipment  | 151.3                  | 0.1                          | 151.4        | 104.4           | 0.0                          | 104.5        |  |  |  |  |
| 19 Arms and ammunition   | 6.0                    |                              | 6.0          | 2.6             |                              | 2.6          |  |  |  |  |
| 20 Miscellaneous manufactured articles   | 2,065.4                | 0.4                          | 2,065.8      | 1,974.1         | 0.1                          | 1,974.2      |  |  |  |  |
| 21 Works of art, collectors pieces and antiques  | 141.7                  |                              | 141.7        | 190.6           |                              | 190.6        |  |  |  |  |
| Total  | 125,245.3              | 2,349.3                      | 127,594.5    | 151,249.8       | 1,791.2                      | 153,041.0    |  |  |  |  |

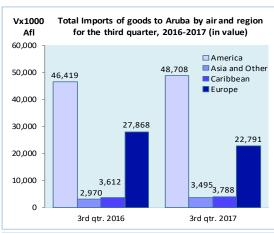


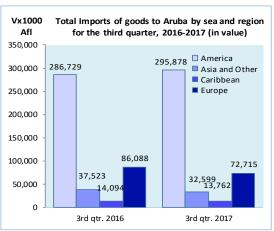


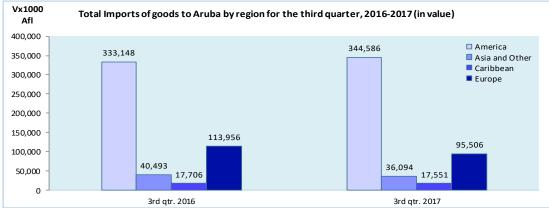
#### 1.c. Import tables by type of transportation and region

#### 1.c.1. Imports of goods to Aruba by type of transportation and region for the third quarter, 2016-2017 (in value)

|                   | V x1000 Afl. (in value) |                              |              |                 |                              |              |  |  |
|-------------------|-------------------------|------------------------------|--------------|-----------------|------------------------------|--------------|--|--|
|                   |                         | 3rd Qtr. 2016                |              | 3rd Qtr. 2017   |                              |              |  |  |
| Air               | Import to Aruba         | Import to Free<br>Zone Aruba | Total Import | Import to Aruba | Import to Free<br>Zone Aruba | Total Import |  |  |
| America           | 46,418.6                |                              | 46,418.6     | 48,708.2        |                              | 48,708.2     |  |  |
| Asia and Other    | 2,970.2                 |                              | 2,970.2      | 3,495.2         |                              | 3,495.2      |  |  |
| Caribbean         | 3,612.3                 |                              | 3,612.3      | 3,788.2         |                              | 3,788.2      |  |  |
| Europe            | 27,867.6                |                              | 27,867.6     | 22,790.7        |                              | 22,790.7     |  |  |
| Total Air         | 80,868.8                |                              | 80,868.8     | 78,782.3        |                              | 78,782.3     |  |  |
| Sea               |                         |                              |              |                 |                              |              |  |  |
| America           | 275,048.9               | 11,680.0                     | 286,728.9    | 278,689.0       | 17,189.2                     | 295,878.3    |  |  |
| Asia and Other    | 37,409.2                | 113.5                        | 37,522.7     | 32,567.8        | 31.3                         | 32,599.2     |  |  |
| Caribbean         | 13,784.0                | 309.8                        | 14,093.8     | 13,762.5        |                              | 13,762.5     |  |  |
| Europe            | 73,048.5                | 13,039.9                     | 86,088.4     | 70,711.7        | 2,003.7                      | 72,715.3     |  |  |
| Total Sea         | 399,290.6               | 25,143.2                     | 424,433.8    | 395,731.0       | 19,224.3                     | 414,955.2    |  |  |
| Total Air and Sea |                         |                              |              |                 |                              |              |  |  |
| America           | 321,467.6               | 11,680.0                     | 333,147.6    | 327,397.2       | 17,189.2                     | 344,586.4    |  |  |
| Asia and Other    | 40,379.5                | 113.5                        | 40,492.9     | 36,063.0        | 31.3                         | 36,094.3     |  |  |
| Caribbean         | 17,396.3                | 309.8                        | 17,706.1     | 17,550.7        |                              | 17,550.7     |  |  |
| Europe            | 100,916.1               | 13,039.9                     | 113,956.0    | 93,502.4        | 2,003.7                      | 95,506.1     |  |  |
| Total Air and Sea | 480,159.4               | 25,143.2                     | 505,302.6    | 474,513.3       | 19,224.3                     | 493,737.5    |  |  |



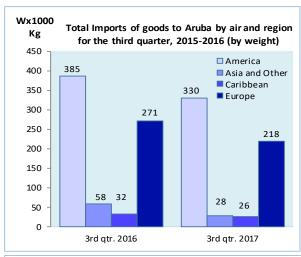


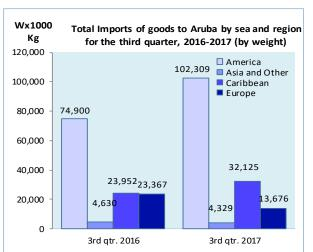


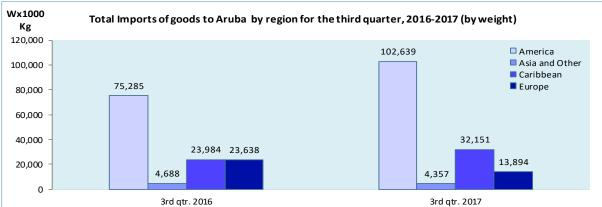
#### 1.c.2. Imports of goods to Aruba by type of transportation and region for the third quarter, 2016-2017 (by weight)

| ۱۸/ | v1000 Kg     | (by weight) |
|-----|--------------|-------------|
| vv  | XILILILI KP. | tov weighti |

|                   |                 | 3rd Qtr. 2016                | 3rd Qtr. 2017 |                 |                              |              |
|-------------------|-----------------|------------------------------|---------------|-----------------|------------------------------|--------------|
| Air               | Import to Aruba | Import to Free<br>Zone Aruba | Total Import  | Import to Aruba | Import to Free<br>Zone Aruba | Total Import |
| America           | 385.1           |                              | 385.1         | 330.1           |                              | 330.1        |
| Asia and Other    | 57.7            |                              | 57.7          | 27.5            |                              | 27.5         |
| Caribbean         | 31.6            |                              | 31.6          | 26.4            |                              | 26.4         |
| Europe            | 271.0           |                              | 271.0         | 218.1           |                              | 218.1        |
| Total Air         | 745.5           |                              | 745.5         | 602.1           |                              | 602.1        |
| Sea               |                 |                              |               |                 |                              |              |
| America           | 73,217.0        | 1,682.7                      | 74,899.7      | 100,659.6       | 1,649.4                      | 102,308.9    |
| Asia and Other    | 4,592.0         | 37.8                         | 4,629.9       | 4,327.1         | 2.1                          | 4,329.3      |
| Caribbean         | 23,906.7        | 45.7                         | 23,952.4      | 32,125.1        |                              | 32,125.1     |
| Europe            | 22,784.1        | 583.0                        | 23,367.1      | 13,536.0        | 139.7                        | 13,675.7     |
| Total Sea         | 124,499.8       | 2,349.3                      | 126,849.1     | 150,647.7       | 1,791.2                      | 152,438.9    |
| Total Air and Sea |                 |                              |               |                 |                              |              |
| America           | 73,602.1        | 1,682.7                      | 75,284.8      | 100,989.7       | 1,649.4                      | 102,639.0    |
| Asia and Other    | 4,649.7         | 37.8                         | 4,687.6       | 4,354.6         | 2.1                          | 4,356.8      |
| Caribbean         | 23,938.3        | 45.7                         | 23,984.0      | 32,151.4        |                              | 32,151.4     |
| Europe            | 23,055.1        | 583.0                        | 23,638.1      | 13,754.1        | 139.7                        | 13,893.8     |
| Total Air and Sea | 125,245.3       | 2,349.3                      | 127,594.6     | 151,249.8       | 1,791.2                      | 153,041.0    |





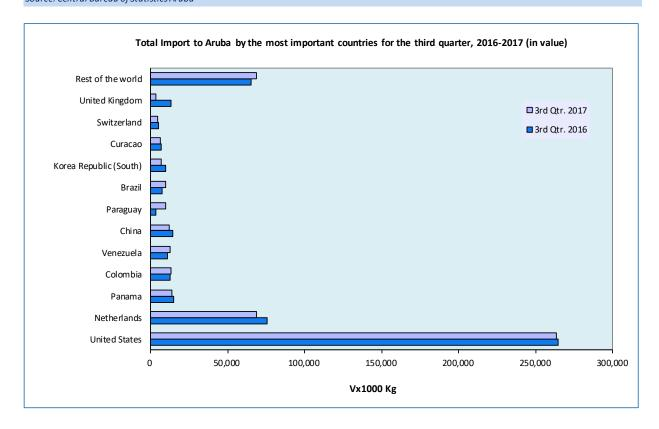




#### 1.d. Import tables by section and country

#### 1.d.1. Imports of goods to Aruba by the most important countries for the third quarter, 2016-2017 (in value)

|                        |                 |                              | V x1000 Afl  | 0 Afl. (in value) |                              |              |  |  |
|------------------------|-----------------|------------------------------|--------------|-------------------|------------------------------|--------------|--|--|
|                        |                 | 3rd Qtr. 2016                |              |                   | 3rd Qtr. 2017                |              |  |  |
|                        | Import to Aruba | Import to Free<br>Zone Aruba | Total Import | Import to Aruba   | Import to Free<br>Zone Aruba | Total Import |  |  |
| United States          | 264,211.7       | 589.4                        | 264,801.1    | 263,263.2         | 184.0                        | 263,447.2    |  |  |
| Netherlands            | 75,383.3        | 192.2                        | 75,575.5     | 68,490.5          | 46.4                         | 68,536.8     |  |  |
| Panama                 | 14,611.8        | 328.8                        | 14,940.6     | 13,285.1          | 543.8                        | 13,829.0     |  |  |
| Colombia               | 11,002.2        | 1,575.2                      | 12,577.4     | 11,554.6          | 1,959.2                      | 13,513.8     |  |  |
| Venezuela              | 6,061.9         | 5,022.9                      | 11,084.8     | 9,504.3           | 2,994.7                      | 12,499.0     |  |  |
| China                  | 14,128.7        | 113.5                        | 14,242.2     | 11,931.7          |                              | 11,931.7     |  |  |
| Paraguay               | 606.2           | 3,077.3                      | 3,683.6      | 999.0             | 8,975.3                      | 9,974.2      |  |  |
| Brazil                 | 7,511.5         |                              | 7,511.5      | 9,656.1           |                              | 9,656.1      |  |  |
| Korea Republic (South) | 9,595.4         |                              | 9,595.4      | 7,189.3           |                              | 7,189.3      |  |  |
| Curacao                | 6,863.6         | 309.8                        | 7,173.4      | 6,381.0           |                              | 6,381.0      |  |  |
| Switzerland            | 5,233.5         |                              | 5,233.5      | 4,708.9           |                              | 4,708.9      |  |  |
| United Kingdom         | 1,048.5         | 12,394.7                     | 13,443.2     | 1,454.9           | 1,957.3                      | 3,412.2      |  |  |
| Rest of the world      | 63,901.2        | 1,539.4                      | 65,440.6     | 66,094.8          | 2,563.5                      | 68,658.4     |  |  |
| Total                  | 480,159.4       | 25,143.2                     | 505,302.6    | 474,513.3         | 19,224.3                     | 493,737.5    |  |  |

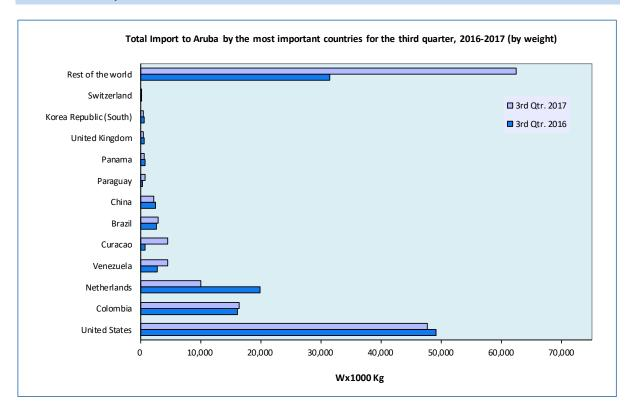




#### 1.d.2. Imports of goods to Aruba by the most important countries for the third quarter, 2016-2017 (by weight)

| W x1000  | kσ | /hv w  | ight)   |
|----------|----|--------|---------|
| AA XTOOO | ĸε | IDV WE | 1181111 |

|                        |                 |                              | W XIOOO Kg   | okg (by weight) |                              |              |  |  |
|------------------------|-----------------|------------------------------|--------------|-----------------|------------------------------|--------------|--|--|
|                        |                 | 3rd Qtr. 2016                |              |                 | 3rd Qtr. 2017                |              |  |  |
|                        | Import to Aruba | Import to Free<br>Zone Aruba | Total Import | Import to Aruba | Import to Free<br>Zone Aruba | Total Import |  |  |
| United States          | 48,955.8        | 127.9                        | 49,083.7     | 47,707.6        | 11.5                         | 47,719.1     |  |  |
| Colombia               | 15,994.7        | 143.6                        | 16,138.2     | 16,212.5        | 159.3                        | 16,371.8     |  |  |
| Netherlands            | 19,858.9        | 7.4                          | 19,866.2     | 10,078.7        | 4.6                          | 10,083.3     |  |  |
| Venezuela              | 1,607.1         | 1,097.7                      | 2,704.7      | 3,837.1         | 669.6                        | 4,506.6      |  |  |
| Curacao                | 757.1           | 45.7                         | 802.8        | 4,489.9         |                              | 4,489.9      |  |  |
| Brazil                 | 2,629.9         |                              | 2,629.9      | 2,965.0         |                              | 2,965.0      |  |  |
| China                  | 2,488.1         | 37.9                         | 2,525.9      | 2,201.2         |                              | 2,201.2      |  |  |
| Paraguay               | 80.8            | 167.6                        | 248.4        | 140.5           | 538.1                        | 678.6        |  |  |
| Panama                 | 799.3           | 5.5                          | 804.8        | 620.0           | 12.4                         | 632.5        |  |  |
| United Kingdom         | 99.4            | 554.7                        | 654.1        | 352.3           | 135.1                        | 487.4        |  |  |
| Korea Republic (South) | 615.7           |                              | 615.7        | 435.5           |                              | 435.5        |  |  |
| Switzerland            | 17.1            |                              | 17.1         | 13.2            |                              | 13.2         |  |  |
| Rest of the world      | 31,341.5        | 161.4                        | 31,502.9     | 62,196.3        | 260.8                        | 62,457.1     |  |  |
| Total                  | 125,245.3       | 2,349.3                      | 127,594.5    | 151,249.8       | 1,791.2                      | 153,041.0    |  |  |





#### 1.d.3. Imports of goods to Aruba by the most important countries by section for the third quarter, 2016 (in value)

| V x1000 | AfI. | (in | va | lue |
|---------|------|-----|----|-----|
|---------|------|-----|----|-----|

|       | Import to Aruba  |             |           |          |          |          |         |         |                              |                      |                          |
|-------|------------------|-------------|-----------|----------|----------|----------|---------|---------|------------------------------|----------------------|--------------------------|
|       | United<br>States | Netherlands | Venezuela | China    | Panama   | Colombia | Brazil  | Spain   | Korea<br>Republic<br>(South) | Rest of the<br>world | Total Import<br>to Aruba |
| 01    | 23,278.7         | 6,552.5     | 155.0     | 0.6      | 94.1     | 5,528.2  | 1,223.7 | 243.4   |                              | 3,881.9              | 40,958.0                 |
| 02    | 16,300.7         | 2,704.0     | 111.7     | 63.4     | 836.8    | 46.5     | 1,578.1 |         |                              | 2,232.6              | 23,873.7                 |
| 03    | 2,736.7          | 180.8       |           | 2.2      | 40.5     |          |         |         |                              | 473.0                | 3,433.3                  |
| 04    | 38,486.2         | 11,847.1    | 1,067.0   | 110.5    | 1,825.9  | 221.9    | 70.5    | 379.1   | 71.9                         | 9,975.4              | 64,055.4                 |
| 05    | 14,308.4         | 9,605.0     | 36.3      | 0.5      | 1,958.6  |          | 25.1    | 53.1    | 1.7                          | 1,431.5              | 27,420.2                 |
| 06    | 24,365.6         | 7,495.2     | 3,564.6   | 177.1    | 520.5    | 15.9     | 186.9   | 261.5   |                              | 8,809.4              | 45,396.6                 |
| 07    | 9,376.1          | 2,929.5     | 415.2     | 1,113.7  | 997.4    | 78.2     | 55.8    | 121.1   | 1.4                          | 1,961.8              | 17,050.0                 |
| 08    | 1,296.0          | 315.4       | 715.2     | 303.7    | 55.9     |          | 7.7     | 156.0   |                              | 1,677.4              | 4,527.3                  |
| 09    | 3,139.8          | 435.0       | 67.3      | 486.2    | 167.9    | 900.2    | 108.7   | 0.5     |                              | 219.2                | 5,524.9                  |
| 10    | 7,400.6          | 3,444.8     | 83.8      | 438.7    | 582.1    | 122.6    | 26.0    | 8.5     |                              | 1,114.6              | 13,221.6                 |
| 11    | 13,042.1         | 2,853.8     | 2,671.4   | 415.2    | 730.6    | 5.7      | 55.8    | 2,016.4 |                              | 2,719.8              | 24,510.8                 |
| 12    | 2,359.1          | 582.8       | 1,705.5   | 156.9    | 106.6    | 149.9    | 7.0     | 270.2   |                              | 720.0                | 6,057.9                  |
| 13    | 3,885.1          | 1,369.8     | 83.8      | 797.5    | 441.0    | 184.0    | 51.0    | 739.8   | 2.0                          | 1,275.4              | 8,829.4                  |
| 14    | 7,549.8          | 116.5       | 62.0      | 29.8     | 23.5     |          | 14.1    | 59.9    |                              | 1,368.9              | 9,224.5                  |
| 15    | 11,226.6         | 5,661.3     | 193.8     | 1,642.7  | 2,041.5  | 0.8      | 2,319.6 | 287.4   | 0.7                          | 1,686.1              | 25,060.4                 |
| 16    | 44,326.1         | 7,977.2     | 2,199.6   | 5,449.5  | 190.0    | 79.9     | 81.9    | 389.0   | 130.1                        | 8,071.6              | 68,894.9                 |
| 17    | 10,675.0         | 1,719.1     | 498.3     | 1,127.5  | 119.1    | 39.1     | 184.5   | 5.9     | 9,387.6                      | 15,682.7             | 39,438.6                 |
| 18    | 11,768.1         | 2,159.5     | 318.0     | 46.7     | 41.1     | 36.3     | 10.9    | 30.5    | 0.0                          | 4,998.7              | 19,409.7                 |
| 19    | 188.6            | 2.4         |           |          |          |          |         |         |                              |                      | 191.1                    |
| 20    | 18,045.6         | 4,708.8     | 663.1     | 1,671.1  | 207.4    | 102.3    | 52.5    | 212.9   |                              | 3,882.4              | 29,546.1                 |
| 21    | 457.0            | 2,722.8     | 0.3       | 95.4     | 21.8     |          | 2.3     |         |                              | 235.5                | 3,535.0                  |
| Total | 264,211.7        | 75,383.3    | 14,611.8  | 14,128.7 | 11,002.2 | 7,511.5  | 6,061.9 | 5,235.4 | 9,595.4                      | 72,417.7             | 480,159.4                |

Source: Central Bureau of Statistics Aruba

#### 1.d.4. Imports of goods to Aruba by the most important countries by section for the third quarter, 2017 (in value)

V x1000 Afl. (in value)

|        | Import to Aruba  |                   |           |          |          |          |         |         |                              |                      |                          |
|--------|------------------|-------------------|-----------|----------|----------|----------|---------|---------|------------------------------|----------------------|--------------------------|
|        | United<br>States | Netherlands       | Venezuela | China    | Panama   | Colombia | Brazil  | Spain   | Korea<br>Republic<br>(South) | Rest of the<br>world | Total Import<br>to Aruba |
| 01     | 24,440.2         | 7,124.5           | 269.2     | 0.8      | 247.5    | 7,096.6  | 1,817.3 | 198.2   |                              | 6,034.0              | 47,228.2                 |
| 02     | 16,293.4         | 3,296.7           | 30.7      | 32.5     | 998.9    | 82.6     | 1,980.4 |         |                              | 1,985.2              | 24,700.4                 |
| 03     | 2,109.5          | 103.4             |           | 40.7     | 1.4      |          | 0.3     |         |                              | 239.2                | 2,494.4                  |
| 04     | 38,403.7         | 11,747.2          | 625.7     | 44.9     | 1,662.1  | 64.2     | 405.0   | 292.6   | 34.5                         | 9,918.7              | 63,198.5                 |
| 05     | 18,660.5         | 122.7             | 0.4       | 4.3      | 2,469.5  |          | 68.6    | 13.9    |                              | 4,549.7              | 25,889.3                 |
| 06     | 24,443.5         | 8,931.7           | 4,161.8   | 186.7    | 401.7    | 34.7     | 130.7   | 437.6   | 6.9                          | 8,437.2              | 47,172.4                 |
| 07     | 8,622.5          | 2,507.1           | 670.9     | 1,184.2  | 1,175.7  | 111.2    | 126.1   | 38.2    | 2.8                          | 2,150.7              | 16,589.5                 |
| 80     | 1,427.3          | 212.9             | 732.0     | 121.6    | 46.0     | 3.2      | 21.7    | 242.6   |                              | 1,809.7              | 4,616.9                  |
| 09     | 3,103.8          | 338.6             | 14.8      | 515.9    | 462.4    | 1,135.9  | 37.9    | 1.4     |                              | 130.6                | 5,741.4                  |
| 10     | 7,463.2          | 4,730.6           | 119.8     | 393.0    | 485.8    | 85.9     | 37.4    | 17.0    | 0.3                          | 1,181.8              | 14,514.8                 |
| 11     | 12,511.5         | 1,089.6           | 2,244.4   | 705.9    | 669.1    | 92.3     | 225.6   | 3,557.0 |                              | 2,693.4              | 23,788.8                 |
| 12     | 2,653.8          | 322.3             | 1,345.2   | 161.4    | 171.6    | 50.4     | 48.9    | 551.7   |                              | 548.9                | 5,854.2                  |
| 13     | 3,469.1          | 1,032.4           | 172.8     | 585.5    | 677.7    | 218.2    | 183.9   | 960.7   |                              | 1,584.4              | 8,884.7                  |
| 14     | 7,203.8          | 248.3             | 28.7      | 8.7      | 25.9     | 8.7      | 10.3    | 44.9    |                              | 2,802.1              | 10,381.4                 |
| 15     | 9,083.3          | 7,130.7           | 248.4     | 1,614.0  | 660.7    | 1.7      | 2,692.1 | 519.3   | 8.5                          | 1,815.3              | 23,773.8                 |
| 16     | 48,431.9         | 7,312.0           | 1,200.4   | 3,115.0  | 891.6    | 264.8    | 642.9   | 281.1   | 151.1                        | 4,602.0              | 66,892.9                 |
| 17     | 10,142.9         | 2,156.2           | 187.8     | 756.0    | 113.9    | 232.5    | 678.6   | 3.6     | 6,982.2                      | 14,733.5             | 35,987.0                 |
| 18     | 11,240.6         | 1,341.8           | 436.0     | 57.8     | 57.1     | 35.9     | 24.6    | 23.4    | 3.1                          | 4,409.1              | 17,629.2                 |
| 19     | 91.0             | 2.9               |           |          | 0.2      |          |         |         |                              |                      | 94.2                     |
| 20     | 13,143.6         | 5,471.9           | 793.8     | 2,402.5  | 293.3    | 137.1    | 369.0   | 93.7    |                              | 2,482.9              | 25,187.8                 |
| 21     | 324.3            | 3,266.8           | 2.4       | 0.3      | 43.0     |          | 3.1     |         |                              | 253.6                | 3,893.5                  |
| Total  | 263,263.2        | 68,490.5          | 13,285.1  | 11,931.7 | 11,554.6 | 9,656.1  | 9,504.3 | 7,276.7 | 7,189.3                      | 72,361.8             | 474,513.3                |
| Cource | Control Burgar   | of Statistics Aru | ha        |          |          |          |         |         |                              |                      |                          |



#### 1.d.5. Imports of goods to Aruba by the most important countries by section for the third quarter, 2016 (by weight)

|       | W x1000 kg (by weight) |          |             |           |         |              |         |        |                              |                      |                          |
|-------|------------------------|----------|-------------|-----------|---------|--------------|---------|--------|------------------------------|----------------------|--------------------------|
|       |                        |          |             |           | Imp     | ort to Aruba |         |        |                              |                      |                          |
|       | United<br>States       | Colombia | Netherlands | Venezuela | Brazil  | China        | Spain   | Panama | Korea<br>Republic<br>(South) | Rest of the<br>world | Total Import<br>to Aruba |
| 01    | 2,633.2                | 21.8     | 1,005.6     | 167.7     | 1,565.0 | 0.2          | 47.4    | 5.4    |                              | 570.9                | 6,017.1                  |
| 02    | 5,001.7                | 192.7    | 1,113.5     | 1,146.5   | 25.3    | 16.7         |         | 90.9   |                              | 1,280.6              | 8,867.8                  |
| 03    | 931.5                  | 11.8     | 34.0        |           |         | 0.3          |         |        |                              | 122.6                | 1,100.1                  |
| 04    | 9,120.8                | 641.2    | 3,302.4     | 11.7      | 52.0    | 41.4         | 141.0   | 152.3  | 31.0                         | 3,145.8              | 16,639.5                 |
| 05    | 17,913.9               | 13,382.7 | 10,469.6    | 10.5      |         | 0.7          | 21.2    | 2.8    | 2.1                          | 21,410.9             | 63,214.4                 |
| 06    | 3,449.9                | 264.6    | 712.9       | 67.5      | 0.2     | 77.3         | 2.5     | 37.9   |                              | 930.3                | 5,543.0                  |
| 07    | 1,013.8                | 156.0    | 351.4       | 13.2      | 8.7     | 236.2        | 15.5    | 55.5   | 0.1                          | 246.5                | 2,096.7                  |
| 08    | 43.4                   | 1.0      | 10.7        | 0.2       |         | 32.3         | 4.0     | 23.8   |                              | 14.0                 | 129.2                    |
| 09    | 1,919.4                | 79.1     | 71.0        | 79.6      | 661.1   | 223.1        | 0.0     | 28.6   |                              | 100.9                | 3,162.8                  |
| 10    | 1,034.8                | 67.7     | 299.1       | 0.6       | 30.0    | 124.0        | 0.4     | 6.7    |                              | 232.1                | 1,795.3                  |
| 11    | 444.2                  | 14.7     | 82.8        | 1.6       | 0.0     | 37.0         | 18.6    | 57.1   |                              | 106.3                | 762.2                    |
| 12    | 98.5                   | 3.2      | 26.9        | 0.2       | 3.6     | 10.9         | 4.4     | 46.3   |                              | 6.8                  | 200.8                    |
| 13    | 793.0                  | 526.6    | 308.8       | 43.4      | 261.0   | 511.3        | 800.3   | 12.0   | 0.0                          | 945.8                | 4,202.2                  |
| 14    | 9.1                    | 0.6      | 1.8         | 0.5       |         | 2.8          | 1.4     | 0.9    |                              | 0.9                  | 18.1                     |
| 15    | 1,194.7                | 582.9    | 1,058.0     | 37.7      | 0.0     | 450.4        | 43.7    | 47.2   | 0.0                          | 403.1                | 3,817.8                  |
| 16    | 1,507.5                | 18.9     | 249.2       | 3.0       | 1.6     | 386.6        | 4.4     | 152.4  | 16.0                         | 242.5                | 2,582.0                  |
| 17    | 648.6                  | 12.1     | 213.5       | 17.5      | 1.2     | 94.5         | 0.1     | 28.0   | 566.6                        | 1,149.8              | 2,731.8                  |
| 18    | 96.4                   | 0.6      | 33.1        | 0.2       | 0.1     | 5.7          | 1.1     | 5.0    | 0.0                          | 9.3                  | 151.3                    |
| 19    | 6.0                    |          | 0.0         |           |         |              |         |        |                              |                      | 6.0                      |
| 20    | 1,081.9                | 15.6     | 401.0       | 5.5       | 20.2    | 232.2        | 11.8    | 46.3   |                              | 251.0                | 2,065.4                  |
| 21    | 13.7                   | 1.1      | 113.6       | 0.1       |         | 4.7          |         | 0.2    |                              | 8.4                  | 141.7                    |
| Total | 48,955.8               | 15,994.7 | 19,858.9    | 1,607.1   | 2,629.9 | 2,488.1      | 1,117.7 | 799.3  | 615.7                        | 31,178.2             | 125,245.3                |

Source: Central Bureau of Statistics Aruba

#### 1.d.6. Imports of goods to Aruba by the most important countries by section for the third quarter, 2017 (by weight)

|       |                  |          |             |           | W x100  | 0 kg (by weig | ht)     |        |                              |                      |                          |
|-------|------------------|----------|-------------|-----------|---------|---------------|---------|--------|------------------------------|----------------------|--------------------------|
|       |                  |          |             |           | Imp     | ort to Aruba  |         |        |                              |                      |                          |
|       | United<br>States | Colombia | Netherlands | Venezuela | Brazil  | China         | Spain   | Panama | Korea<br>Republic<br>(South) | Rest of the<br>world | Total Import<br>to Aruba |
| 01    | 2,414.8          | 33.5     | 1,018.3     | 188.6     | 1,663.0 | 0.1           | 25.9    | 13.2   |                              | 1,221.8              | 6,579.1                  |
| 02    | 4,578.6          | 274.2    | 1,280.4     | 1,743.7   | 50.8    | 7.9           |         | 21.3   |                              | 1,048.2              | 9,005.0                  |
| 03    | 615.7            | 0.4      | 14.3        | 0.2       |         | 0.8           |         |        |                              | 51.7                 | 683.1                    |
| 04    | 8,415.3          | 480.3    | 3,065.7     | 236.5     | 34.9    | 15.6          | 83.2    | 192.9  | 16.1                         | 3,194.5              | 15,735.0                 |
| 05    | 19,234.6         | 14,071.6 | 60.2        | 65.1      |         | 2.5           | 10.3    | 0.1    |                              | 55,465.0             | 88,909.3                 |
| 06    | 3,298.3          | 183.0    | 628.1       | 49.2      | 2.0     | 62.0          | 22.5    | 31.7   | 0.0                          | 1,091.5              | 5,368.3                  |
| 07    | 864.8            | 136.0    | 300.1       | 75.3      | 10.0    | 228.7         | 4.7     | 77.5   | 0.0                          | 318.4                | 2,015.5                  |
| 08    | 49.6             | 1.2      | 9.1         | 1.2       | 0.1     | 8.6           | 5.5     | 18.5   |                              | 20.5                 | 114.3                    |
| 09    | 2,070.4          | 128.8    | 52.2        | 23.5      | 833.8   | 270.5         | 0.1     | 1.2    |                              | 30.3                 | 3,410.6                  |
| 10    | 1,064.1          | 59.5     | 313.0       | 3.1       | 47.8    | 86.6          | 1.0     | 4.2    | 0.0                          | 185.6                | 1,764.8                  |
| 11    | 354.3            | 14.0     | 84.2        | 11.4      | 0.5     | 47.6          | 38.8    | 42.5   |                              | 90.3                 | 683.6                    |
| 12    | 54.7             | 3.2      | 15.3        | 4.8       | 1.1     | 13.9          | 6.3     | 24.0   |                              | 12.3                 | 135.4                    |
| 13    | 833.5            | 685.3    | 232.6       | 141.0     | 288.9   | 368.4         | 738.1   | 23.6   |                              | 1,341.4              | 4,652.7                  |
| 14    | 8.8              | 0.5      | 0.5         | 0.1       | 0.0     | 0.3           | 1.4     | 0.5    |                              | 1.2                  | 13.3                     |
| 15    | 1,132.7          | 62.3     | 1,815.8     | 836.2     | 0.2     | 393.4         | 160.2   | 15.5   | 0.1                          | 420.8                | 4,837.2                  |
| 16    | 1,314.4          | 52.1     | 286.4       | 240.0     | 1.9     | 266.4         | 22.7    | 79.7   | 3.5                          | 123.8                | 2,390.8                  |
| 17    | 540.8            | 7.0      | 251.9       | 165.8     | 14.0    | 74.7          | 3.9     | 9.0    | 415.7                        | 1,197.5              | 2,680.2                  |
| 18    | 65.6             | 0.4      | 22.0        | 1.1       | 0.5     | 2.9           | 0.5     | 4.2    | 0.0                          | 7.2                  | 104.4                    |
| 19    | 2.6              | 0.0      | 0.0         |           |         |               |         |        |                              |                      | 2.6                      |
| 20    | 777.3            | 17.7     | 475.3       | 50.4      | 15.6    | 350.5         | 1.9     | 60.5   |                              | 225.0                | 1,974.1                  |
| 21    | 17.1             | 1.5      | 153.4       | 0.2       |         | 0.0           |         | 0.2    |                              | 18.2                 | 190.6                    |
| Total | 47,707.6         | 16,212.5 | 10,078.7    | 3,837.1   | 2,965.0 | 2,201.2       | 1,126.9 | 620.0  | 435.5                        | 66,065.3             | 151,249.8                |



#### 1.d.7. Imports of goods to Free Zone Aruba by the most important countries by section for the third quarter, 2016 (in value)

|          |          |           |          |                   | V x10   | 000 Afl. (in valu | e)               |             |        |                      |                                       |
|----------|----------|-----------|----------|-------------------|---------|-------------------|------------------|-------------|--------|----------------------|---------------------------------------|
|          |          |           |          |                   | Import  | to Free Zone A    | ruba             |             |        |                      |                                       |
| •        | Paraguay | Venezuela | Colombia | United<br>Kingdom | Uruguay | Panama            | United<br>States | Netherlands | Mexico | Rest of the<br>world | Total Import<br>to Free Zone<br>Aruba |
| 01       |          |           |          |                   |         |                   | F2.4             |             |        |                      |                                       |
| )2<br>)3 |          |           |          |                   |         |                   | 53.1             |             |        |                      | 53.1                                  |
| )4       | 3,077.3  |           | 1,575.2  | 12,394.3          | 350.8   |                   | 310.2            | 190.7       | 278.4  | 1,220.0              | 19,396.8                              |
| )5       | 3,077.3  |           | 1,575.2  | 12,334.3          | 330.0   |                   | 310.2            | 130.7       | 270.4  | 1,220.0              | 13,330.0                              |
| 06       |          |           |          |                   |         |                   |                  |             |        | 113.5                | 113.5                                 |
| 07       |          |           |          |                   |         | 0.7               | 12.7             |             |        |                      | 13.4                                  |
| 08       |          |           |          |                   |         | 16.3              |                  |             |        |                      | 16.3                                  |
| )9       |          |           |          |                   |         |                   |                  |             |        |                      |                                       |
| LO       |          |           |          | 0.4               |         |                   |                  |             |        |                      | 0.4                                   |
| 11       |          |           |          |                   |         | 137.3             |                  |             |        |                      | 137.3                                 |
| 12       |          |           |          |                   |         | 165.5             | 0.0              |             |        |                      | 165.5                                 |
| L3       |          |           |          |                   |         |                   | 3.7              |             |        |                      | 3.7                                   |
| L4       |          |           |          |                   |         |                   |                  |             |        |                      |                                       |
| L5       |          | 5,022.9   |          |                   |         |                   | 67.6             |             |        |                      | 5,090.5                               |
| L6       |          |           |          |                   |         | 0.3               | 125.7            |             |        |                      | 126.0                                 |
| L7       |          |           |          |                   |         | 0.4               | 0.0              | 4.6         |        |                      | 10.6                                  |
| 18<br>19 |          |           |          |                   |         | 0.1               | 8.9              | 1.6         |        |                      | 10.6                                  |
| 20       |          |           |          | 0.0               |         | 8.5               | 7.7              |             |        |                      | 16.2                                  |
| 21       |          |           |          | 0.0               |         | 6.5               | 7.7              |             |        |                      | 10.2                                  |
| Γotal    | 3,077.3  | 5,022.9   | 1,575.2  | 12,394.7          | 350.8   | 328.8             | 589.4            | 192.2       | 278.4  | 1,333.5              | 25,143.2                              |

Source: Central Bureau of Statistics Aruba

#### 1.d.8. Imports of goods to Free Zone Aruba by the most important countries by section for the third quarter, 2017 (in value)

|          |          |           |          |                   | V x10   | 000 Afl. (in valu | e)               |             |        |                      |                                       |
|----------|----------|-----------|----------|-------------------|---------|-------------------|------------------|-------------|--------|----------------------|---------------------------------------|
|          |          |           |          |                   | Import  | to Free Zone A    | ruba             |             |        |                      |                                       |
|          | Paraguay | Venezuela | Colombia | United<br>Kingdom | Uruguay | Panama            | United<br>States | Netherlands | Mexico | Rest of the<br>world | Total Import<br>to Free Zone<br>Aruba |
| 01       |          |           |          |                   |         |                   |                  |             |        |                      |                                       |
| 02       |          |           |          |                   |         |                   |                  |             |        |                      |                                       |
| 03       |          |           |          |                   |         |                   |                  |             |        |                      |                                       |
| 04       | 8,975.3  |           | 1,959.2  | 1,957.3           | 1,684.2 | 93.3              |                  |             |        | 847.9                | 15,517.2                              |
| 05       |          |           |          |                   |         |                   |                  |             |        |                      |                                       |
| 06<br>07 |          |           |          |                   |         | 0.6               | 68.5             | 31.2        |        |                      | 100.3                                 |
| 08       |          |           |          |                   |         | 14.3              | 08.5             | 31.2        |        |                      | 14.3                                  |
| 09       |          |           |          |                   |         | 14.5              |                  |             |        |                      | 14.5                                  |
| 10       |          |           |          |                   |         | 0.1               |                  |             |        | 31.2                 | 31.3                                  |
| 11       |          |           |          |                   |         | 189.2             | 99.8             |             |        | 32.2                 | 289.0                                 |
| 12       |          |           |          |                   |         | 241.4             |                  |             |        |                      | 241.4                                 |
| 13       |          |           |          |                   |         |                   |                  |             |        |                      |                                       |
| 14       |          |           |          |                   |         |                   |                  |             |        |                      |                                       |
| 15       |          | 2,994.7   |          |                   |         |                   | 2.2              | 9.1         |        | 0.1                  | 3,006.1                               |
| 16       |          |           |          |                   |         |                   | 13.5             | 1.2         |        | 0.1                  | 14.8                                  |
| 17       |          |           |          |                   |         |                   |                  | 4.9         |        |                      | 4.9                                   |
| 18       |          |           |          |                   |         | 2.2               |                  |             |        |                      | 2.2                                   |
| 19       |          |           |          |                   |         |                   |                  |             |        |                      |                                       |
| 20       |          |           |          |                   |         | 2.8               |                  |             |        | 0.0                  | 2.8                                   |
| 21       |          |           |          |                   |         |                   |                  |             |        |                      |                                       |
| Total    | 8,975.3  | 2,994.7   | 1,959.2  | 1,957.3           | 1,684.2 | 543.8             | 184.0            | 46.4        |        | 879.3                | 19,224.3                              |



#### 1.d.9. Imports of goods to Free Zone Aruba by the most important countries by section for the third quarter, 2016 (by weight)

|          |           |          |          |                   | W x1    | 000 kg (by weig | ght)             |             |        |                      |                                       |
|----------|-----------|----------|----------|-------------------|---------|-----------------|------------------|-------------|--------|----------------------|---------------------------------------|
|          |           |          |          |                   | Import  | to Free Zone A  | Aruba            |             |        |                      |                                       |
|          | Venezuela | Paraguay | Colombia | United<br>Kingdom | Uruguay | Panama          | United<br>States | Netherlands | Mexico | Rest of the<br>world | Total Import<br>to Free Zone<br>Aruba |
| 01       |           |          |          |                   |         |                 |                  |             |        |                      |                                       |
| 02       |           |          |          |                   |         |                 | 39.0             |             |        |                      | 39.0                                  |
| 03       |           |          |          |                   |         |                 |                  |             |        |                      |                                       |
| 04       |           | 167.6    | 143.6    | 554.6             | 23.2    |                 | 81.1             | 7.3         | 5.2    | 178.7                | 1,161.2                               |
| 05       |           |          |          |                   |         |                 |                  |             |        |                      |                                       |
| 06       |           |          |          |                   |         |                 |                  |             |        | 37.9                 | 37.9                                  |
| 07       |           |          |          |                   |         | 0.0             | 1.1              |             |        |                      | 1.1                                   |
| 08       |           |          |          |                   |         | 0.3             |                  |             |        |                      | 0.3                                   |
| 09       |           |          |          |                   |         |                 |                  |             |        |                      |                                       |
| 10       |           |          |          | 0.1               |         | 2.2             |                  |             |        |                      | 0.1                                   |
| 11       |           |          |          |                   |         | 2.3             |                  |             |        |                      | 2.3                                   |
| 12       |           |          |          |                   |         | 2.8             | 0.0<br>0.1       |             |        |                      | 2.8                                   |
| 13       |           |          |          |                   |         |                 | 0.1              |             |        |                      | 0.1                                   |
| 14<br>15 | 1 007 7   |          |          |                   |         |                 | 1.6              |             |        |                      | 1 000 3                               |
| 16       | 1,097.7   |          |          |                   |         | 0.0             | 4.7              |             |        |                      | 1,099.3<br>4.7                        |
| 17       |           |          |          |                   |         | 0.0             | 4.7              |             |        |                      | 4.7                                   |
| 18       |           |          |          |                   |         | 0.0             | 0.1              | 0.0         |        |                      | 0.1                                   |
| 19       |           |          |          |                   |         | 0.0             | 0.1              | 0.0         |        |                      | 0.1                                   |
| 20       |           |          |          | 0.0               |         | 0.2             | 0.2              |             |        |                      | 0.4                                   |
| 21       |           |          |          | 0.0               |         | 0.2             | 0.2              |             |        |                      | 0.4                                   |
| Total    | 1,097.7   | 167.6    | 143.6    | 554.7             | 23.2    | 5.5             | 127.9            | 7.4         | 5.2    | 216.6                | 2,349.3                               |

Source: Central Bureau of Statistics Aruba

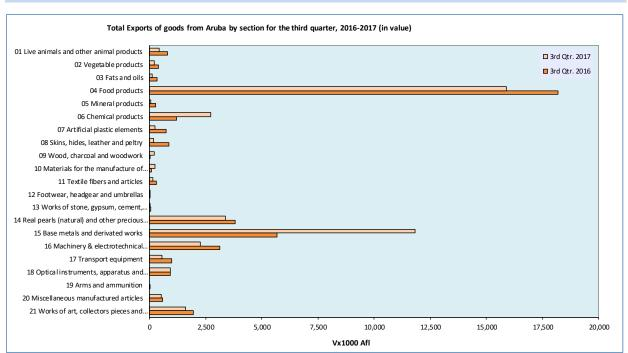
#### 1.d.10. Imports of goods to Free Zone Aruba by the most important countries by section for the third quarter, 2017 (by weight)

|          |           |          |          |                   | W x1    | 000 kg (by weig | ght)             |             |        |                      |                                       |
|----------|-----------|----------|----------|-------------------|---------|-----------------|------------------|-------------|--------|----------------------|---------------------------------------|
|          |           |          |          |                   | Import  | to Free Zone A  | Aruba            |             |        |                      |                                       |
|          | Venezuela | Paraguay | Colombia | United<br>Kingdom | Uruguay | Panama          | United<br>States | Netherlands | Mexico | Rest of the<br>world | Total Import<br>to Free Zone<br>Aruba |
| 01       |           |          |          |                   |         |                 |                  |             |        |                      |                                       |
| 02       |           |          |          |                   |         |                 |                  |             |        |                      |                                       |
| 03       |           |          |          |                   |         |                 |                  |             |        |                      |                                       |
| 04       |           | 538.1    | 159.3    | 135.1             | 134.5   | 6.6             |                  |             |        | 124.1                | 1,097.7                               |
| 05       |           |          |          |                   |         |                 |                  |             |        |                      |                                       |
| 06       |           |          |          |                   |         |                 |                  |             |        |                      |                                       |
| 07       |           |          |          |                   |         | 0.0             | 4.4              | 3.8         |        |                      | 8.1                                   |
| 08<br>09 |           |          |          |                   |         | 0.2             |                  |             |        |                      | 0.2                                   |
| 10       |           |          |          |                   |         | 0.0             |                  |             |        | 2.1                  | 2.1                                   |
| 11       |           |          |          |                   |         | 2.0             | 7.0              |             |        | 2.1                  | 9.1                                   |
| 12       |           |          |          |                   |         | 3.5             | 7.0              |             |        |                      | 3.5                                   |
| 13       |           |          |          |                   |         |                 |                  |             |        |                      |                                       |
| 14       |           |          |          |                   |         |                 |                  |             |        |                      |                                       |
| 15       | 669.6     |          |          |                   |         |                 | 0.0              | 0.3         |        | 0.0                  | 669.9                                 |
| 16       |           |          |          |                   |         |                 | 0.0              | 0.1         |        | 0.0                  | 0.1                                   |
| 17       |           |          |          |                   |         |                 |                  | 0.4         |        |                      | 0.4                                   |
| 18       |           |          |          |                   |         | 0.0             |                  |             |        |                      | 0.0                                   |
| 19       |           |          |          |                   |         |                 |                  |             |        |                      |                                       |
| 20       |           |          |          |                   |         | 0.0             |                  |             |        | 0.0                  | 0.1                                   |
| 21       |           |          |          |                   |         |                 |                  |             |        |                      |                                       |
| Total    | 669.6     | 538.1    | 159.3    | 135.1             | 134.5   | 12.4            | 11.5             | 4.6         |        | 126.3                | 1,791.2                               |

#### 1.e Export tables by section

#### 1.e.1. Exports of goods from Aruba by section for the third quarter, 2016-2017 (in value)

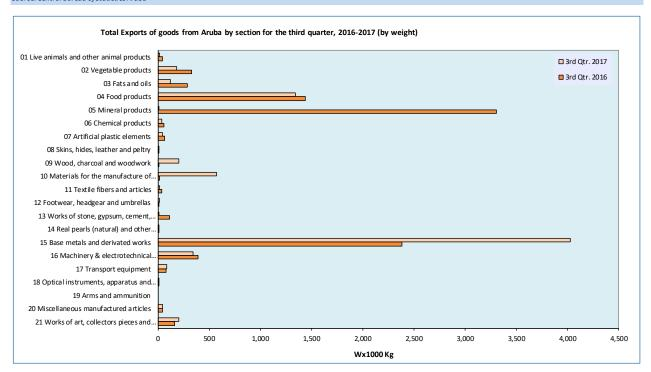
| _   | V x1000 Afl. (in value) |                                |              |                      |                                |              |  |  |  |
|---|-------------------------|--------------------------------|--------------|----------------------|--------------------------------|--------------|--|--|--|
|   |                         | 3rd Qtr. 2016                  |              |                      | 3rd Qtr. 2017                  |              |  |  |  |
|   | Export from<br>Aruba    | Export from Free<br>Zone Aruba | Total Export | Export from<br>Aruba | Export from Free<br>Zone Aruba | Total Export |  |  |  |
| 01 Live animals and other animal products                 | 793.8                   | 0.3                            | 794.1        | 403.8                | 25.0                           | 428.8        |  |  |  |
| 02 Vegetable products                                     | 375.3                   | 7.2                            | 382.6        | 208.2                |                                | 208.2        |  |  |  |
| 03 Fats and oils  | 330.1                   | 6.5                            | 336.6        | 86.5                 | 18.2                           | 104.7        |  |  |  |
| 04 Food products  | 1,230.8                 | 16,963.4                       | 18,194.2     | 849.0                | 15,031.1                       | 15,880.2     |  |  |  |
| 05 Mineral products                                       | 268.7                   |                                | 268.7        | 41.8                 |                                | 41.8         |  |  |  |
| 06 Chemical products                                      | 1,211.1                 | 0.9                            | 1,211.9      | 2,720.7              | 12.6                           | 2,733.3      |  |  |  |
| 07 Artificial plastic elements                            | 720.3                   | 2.0                            | 722.3        | 206.3                | 25.3                           | 231.6        |  |  |  |
| 08 Skins, hides, leather and peltry                       | 845.8                   |                                | 845.8        | 169.2                |                                | 169.2        |  |  |  |
| 09 Wood, charcoal and woodwork                            | 23.8                    |                                | 23.8         | 218.0                |                                | 218.0        |  |  |  |
| 10 Materials for the manufacture of paper, paperwork      | 94.8                    |                                | 94.8         | 236.6                |                                | 236.6        |  |  |  |
| 11 Textile fibers and articles                            | 297.4                   | 3.7                            | 301.1        | 134.0                |                                | 134.0        |  |  |  |
| 12 Footwear, headgear and umbrellas                       | 16.9                    | 8.6                            | 25.5         | 27.3                 | 2.4                            | 29.6         |  |  |  |
| 13 Works of stone, gypsum, cement, asbestos               | 34.8                    |                                | 34.8         | 23.5                 |                                | 23.5         |  |  |  |
| 14 Real pearls (natural) and other precious stones        | 3,808.3                 |                                | 3,808.3      | 3,386.7              |                                | 3,386.7      |  |  |  |
| 15 Base metals and derivated works                        | 2,781.7                 | 2,885.0                        | 5,666.7      | 9,081.6              | 2,730.8                        | 11,812.4     |  |  |  |
| 16 Machinery & electrotechnical equipment (new & renewed) | 3,117.2                 | 1.5                            | 3,118.7      | 2,241.8              | 11.2                           | 2,252.9      |  |  |  |
| 17 Transport equipment                                    | 984.6                   |                                | 984.6        | 538.1                |                                | 538.1        |  |  |  |
| 18 Optical instruments, apparatus and equipment           | 918.2                   |                                | 918.2        | 905.6                | 0.7                            | 906.3        |  |  |  |
| 19 Arms and ammunition                                    | 3.0                     |                                | 3.0          |                      |                                |              |  |  |  |
| 20 Miscellaneous manufactured articles                    | 570.5                   | 2.8                            | 573.2        | 513.5                | 0.9                            | 514.4        |  |  |  |
| 21 Works of art, collectors pieces and antiques           | 1,952.9                 |                                | 1,952.9      | 1,592.9              |                                | 1,592.9      |  |  |  |
| Total   | 20,379.8                | 19,881.9                       | 40,261.7     | 23,584.9             | 17,858.1                       | 41,443.0     |  |  |  |





#### 1.e.2. Exports of goods from Aruba by section for the third quarter, 2016-2017 (by weight)

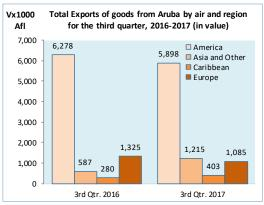
|   | W x1000 kg (by weight) |                                |              |                      |                                |              |  |  |
|---|------------------------|--------------------------------|--------------|----------------------|--------------------------------|--------------|--|--|
|   |                        | 3rd Qtr. 2016                  |              |                      | 3rd Qtr. 2017                  |              |  |  |
|   | Export from<br>Aruba   | Export from Free<br>Zone Aruba | Total Export | Export from<br>Aruba | Export from Free<br>Zone Aruba | Total Export |  |  |
| 01 Live animals and other animal products                 | 42.0                   | 0.0                            | 42.0         | 17.5                 | 1.7                            | 19.3         |  |  |
| 02 Vegetable products                                     | 320.8                  | 5.7                            | 326.5        | 183.7                |                                | 183.7        |  |  |
| 03 Fats and oils  | 286.5                  | 1.3                            | 287.8        | 117.8                | 2.8                            | 120.6        |  |  |
| 04 Food products  | 540.4                  | 898.5                          | 1,438.8      | 391.3                | 953.3                          | 1,344.6      |  |  |
| 05 Mineral products                                       | 3,306.0                |                                | 3,306.0      | 11.3                 |                                | 11.3         |  |  |
| 06 Chemical products                                      | 61.4                   | 0.2                            | 61.6         | 35.0                 | 4.2                            | 39.2         |  |  |
| 07 Artificial plastic elements                            | 65.4                   | 0.3                            | 65.6         | 41.3                 | 3.5                            | 44.9         |  |  |
| 08 Skins, hides, leather and peltry                       | 5.8                    |                                | 5.8          | 0.7                  |                                | 0.7          |  |  |
| 09 Wood, charcoal and woodwork                            | 8.7                    |                                | 8.7          | 202.4                |                                | 202.4        |  |  |
| 10 Materials for the manufacture of paper, paperwork      | 18.9                   |                                | 18.9         | 569.7                |                                | 569.7        |  |  |
| 11 Textile fibers and articles                            | 36.0                   | 0.0                            | 36.0         | 19.2                 |                                | 19.2         |  |  |
| 12 Footwear, headgear and umbrellas                       | 8.6                    | 0.2                            | 8.7          | 19.1                 | 0.1                            | 19.1         |  |  |
| 13 Works of stone, gypsum, cement, asbestos               | 115.6                  |                                | 115.6        | 2.6                  |                                | 2.6          |  |  |
| 14 Real pearls (natural) and other precious stones        | 0.5                    |                                | 0.5          | 0.4                  |                                | 0.4          |  |  |
| 15 Base metals and derivated works                        | 1,444.5                | 940.0                          | 2,384.5      | 3,161.3              | 865.0                          | 4,026.3      |  |  |
| 16 Machinery & electrotechnical equipment (new & renewed) | 390.8                  | 0.0                            | 390.8        | 346.2                | 0.2                            | 346.4        |  |  |
| 17 Transport equipment                                    | 78.0                   |                                | 78.0         | 88.5                 |                                | 88.5         |  |  |
| 18 Optical instruments, apparatus and equipment           | 1.4                    |                                | 1.4          | 1.6                  | 0.0                            | 1.7          |  |  |
| 19 Arms and ammunition                                    | 0.0                    |                                | 0.0          |                      |                                |              |  |  |
| 20 Miscellaneous manufactured articles                    | 41.0                   | 0.4                            | 41.4         | 46.3                 | 0.1                            | 46.4         |  |  |
| 21 Works of art, collectors pieces and antiques           | 164.2                  |                                | 164.2        | 207.4                |                                | 207.4        |  |  |
| Total   | 6,936.5                | 1,846.5                        | 8,783.0      | 5,463.3              | 1,831.0                        | 7,294.3      |  |  |

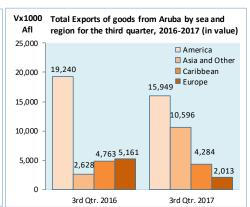


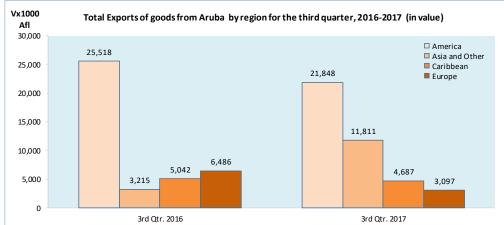
#### 1.f. Export tables by type of transportation and region

#### 1.f.1. Exports of goods from Aruba by type of transportation and region for the third quarter, 2015-2016 (in value)

|                   |                      |                                | V x1000 Afl  | . (in value)         |                                |              |
|-------------------|----------------------|--------------------------------|--------------|----------------------|--------------------------------|--------------|
|                   |                      | 3rd Qtr. 2016                  |              |                      | 3rd Qtr. 2017                  |              |
| Air               | Export from<br>Aruba | Export from Free<br>Zone Aruba | Total Export | Export from<br>Aruba | Export from Free<br>Zone Aruba | Total Export |
| America           | 6,278.2              |                                | 6,278.2      | 5,898.4              |                                | 5,898.4      |
| Asia and Other    | 587.3                |                                | 587.3        | 1,214.6              |                                | 1,214.6      |
| Caribbean         | 279.9                |                                | 279.9        | 403.3                |                                | 403.3        |
| Europe            | 1,324.9              |                                | 1,324.9      | 1,084.7              |                                | 1,084.7      |
| Total Air         | 8,470.3              |                                | 8,470.3      | 8,601.0              |                                | 8,601.0      |
|                   |                      |                                |              |                      |                                |              |
| Sea               |                      |                                |              |                      |                                |              |
| America           | 5,880.8              | 13,359.5                       | 19,240.3     | 3,297.8              | 12,651.5                       | 15,949.3     |
| Asia and Other    | 2,502.5              | 125.0                          | 2,627.5      | 8,901.0              | 1,695.0                        | 10,596.0     |
| Caribbean         | 1,125.1              | 3,637.4                        | 4,762.5      | 1,807.4              | 2,476.6                        | 4,284.0      |
| Europe            | 2,401.1              | 2,760.0                        | 5,161.1      | 977.7                | 1,035.0                        | 2,012.7      |
| Total Sea         | 11,909.5             | 19,881.9                       | 31,791.4     | 14,983.9             | 17,858.1                       | 32,842.0     |
|                   |                      |                                |              |                      |                                |              |
| Total Air and Sea |                      |                                |              |                      |                                |              |
| America           | 12,159.0             | 13,359.5                       | 25,518.5     | 9,196.2              | 12,651.5                       | 21,847.7     |
| Asia and Other    | 3,089.8              | 125.0                          | 3,214.8      | 10,115.6             | 1,695.0                        | 11,810.6     |
| Caribbean         | 1,405.0              | 3,637.4                        | 5,042.4      | 2,210.7              | 2,476.6                        | 4,687.2      |
| Europe            | 3,726.0              | 2,760.0                        | 6,486.0      | 2,062.4              | 1,035.0                        | 3,097.4      |
| Total Air and Sea | 20,379.7             | 19,881.9                       | 40,261.6     | 23,584.9             | 17,858.1                       | 41,443.0     |



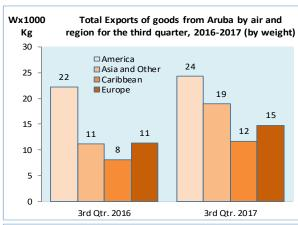




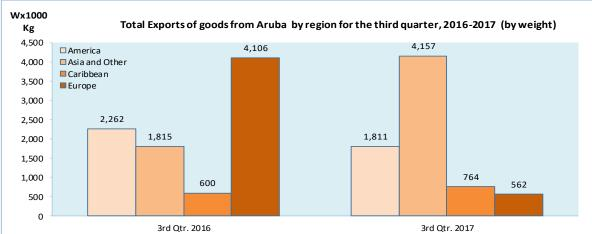
#### 1.f.2. Exports of goods from Aruba by type of transportation and region for the third quarter, 2016-2017 (by weight)

W x1000 Kg. (by weight)

|                   |                      | 3rd Qtr. 2016                  |              |                      | 3rd Qtr. 2017                  |              |
|-------------------|----------------------|--------------------------------|--------------|----------------------|--------------------------------|--------------|
| Air               | Export from<br>Aruba | Export from Free<br>Zone Aruba | Total Export | Export from<br>Aruba | Export from Free<br>Zone Aruba | Total Export |
| America           | 22.2                 |                                | 22.2         | 24.3                 |                                | 24.3         |
| Asia and Other    | 11.1                 |                                | 11.1         | 19.0                 |                                | 19.0         |
| Caribbean         | 8.2                  |                                | 8.2          | 11.7                 |                                | 11.7         |
| Europe            | 11.4                 |                                | 11.4         | 14.8                 |                                | 14.8         |
| Total Air         | 52.9                 |                                | 52.9         | 69.7                 |                                | 69.7         |
| Sea               |                      |                                |              |                      |                                |              |
| America           | 1,510.8              | 728.6                          | 2,239.5      | 1,070.8              | 716.1                          | 1,786.9      |
| Asia and Other    | 1,784.3              | 20.0                           | 1,804.3      | 3,608.1              | 530.0                          | 4,138.1      |
| Caribbean         | 413.9                | 177.9                          | 591.8        | 502.1                | 250.0                          | 752.1        |
| Europe            | 3,174.5              | 920.0                          | 4,094.5      | 212.6                | 335.0                          | 547.6        |
| Total Sea         | 6,883.6              | 1,846.5                        | 8,730.1      | 5,393.6              | 1,831.1                        | 7,224.6      |
| Total Air and Sea |                      |                                |              |                      |                                |              |
| America           | 1,533.1              | 728.6                          | 2,261.7      | 1,095.0              | 716.1                          | 1,811.1      |
| Asia and Other    | 1,795.4              | 20.0                           | 1,815.4      | 3,627.1              | 530.0                          | 4,157.1      |
| Caribbean         | 422.1                | 177.9                          | 599.9        | 513.8                | 250.0                          | 763.8        |
| Europe            | 3,185.9              | 920.0                          | 4,105.9      | 227.3                | 335.0                          | 562.3        |
| Total Air and Sea | 6,936.5              | 1,846.5                        | 8,783.0      | 5,463.3              | 1,831.1                        | 7,294.3      |





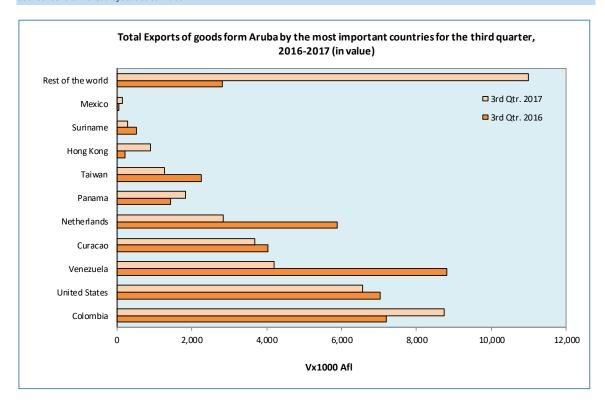




#### 1.g. Export tables by section and country

1.g.1. Exports of goods from Aruba by the most important countries for the third quarter, 2016-2017 (in value)

|                   |                      |                                | V x1000 Afl. | (in value)           |                                |              |  |
|-------------------|----------------------|--------------------------------|--------------|----------------------|--------------------------------|--------------|--|
|                   |                      | 3rd Qtr. 2016                  |              |                      | 3rd Qtr. 2017                  |              |  |
|                   | Export from<br>Aruba | Export from Free<br>Zone Aruba | Total Export | Export from<br>Aruba | Export from Free<br>Zone Aruba | Total Export |  |
| Colombia          | 259.2                | 6,934.9                        | 7,194.2      | 60.0                 | 8,673.8                        | 8,733.8      |  |
| United States     | 7,034.4              | 0.4                            | 7,034.8      | 6,555.5              |                                | 6,555.5      |  |
| Venezuela         | 3,999.4              | 4,807.3                        | 8,806.6      | 712.7                | 3,494.0                        | 4,206.8      |  |
| Curacao           | 793.1                | 3,248.1                        | 4,041.1      | 1,448.7              | 2,231.9                        | 3,680.6      |  |
| Netherlands       | 3,129.7              | 2,760.0                        | 5,889.7      | 1,800.3              | 1,035.0                        | 2,835.3      |  |
| Panama            | 730.3                | 694.7                          | 1,425.0      | 1,472.5              | 358.9                          | 1,831.4      |  |
| Taiwan            | 2,122.0              | 125.0                          | 2,247.0      | 1,279.3              |                                | 1,279.3      |  |
| Hong Kong         | 226.8                |                                | 226.8        | 894.7                |                                | 894.7        |  |
| Suriname          | 61.1                 | 460.6                          | 521.7        | 162.3                | 124.8                          | 287.1        |  |
| Mexico            | 66.0                 |                                | 66.0         | 150.5                |                                | 150.5        |  |
| Rest of the world | 1,957.8              | 850.9                          | 2,808.7      | 9,048.2              | 1,939.7                        | 10,987.9     |  |
| Total             | 20,379.7             | 19,881.9                       | 40,261.6     | 23,584.9             | 17,858.1                       | 41,443.0     |  |



Mexico

Rest of the world

#### 1.g.2. Exports of goods from Aruba by the most important countries for the third quarter, 2016-2017 (by weight)

43.9

1,846.5

|               |                      |                                | W x1000 kg   | (by weight)          |                                |              |
|---------------|----------------------|--------------------------------|--------------|----------------------|--------------------------------|--------------|
|               |                      | 3rd Qtr. 2016                  |              |                      | 3rd Qtr. 2017                  |              |
|               | Export from<br>Aruba | Export from Free<br>Zone Aruba | Total Export | Export from<br>Aruba | Export from Free<br>Zone Aruba | Total Export |
| Taiwan        | 1,086.0              | 20.0                           | 1,106.0      | 824.0                |                                | 824.0        |
| Venezuela     | 1,154.7              | 288.8                          | 1,443.5      | 467.5                | 240.9                          | 708.3        |
| Curacao       | 324.1                | 161.7                          | 485.8        | 337.7                | 235.1                          | 572.8        |
| Netherlands   | 3,135.4              | 920.0                          | 4,055.4      | 224.3                | 335.0                          | 559.3        |
| Colombia      | 26.4                 | 344.3                          | 370.7        | 12.1                 | 449.7                          | 461.8        |
| United States | 243.7                | 0.0                            | 243.7        | 437.1                |                                | 437.1        |
| Panama        | 84.5                 | 41.6                           | 126.1        | 158.6                | 16.1                           | 174.7        |
| Suriname      | 1.0                  | 26.2                           | 27.2         | 16.0                 | 9.4                            | 25.5         |
| Hong Kong     | 4.8                  |                                | 4.8          | 10.7                 |                                | 10.7         |

22.5

897.3

8,783.0

0.6

2,974.8

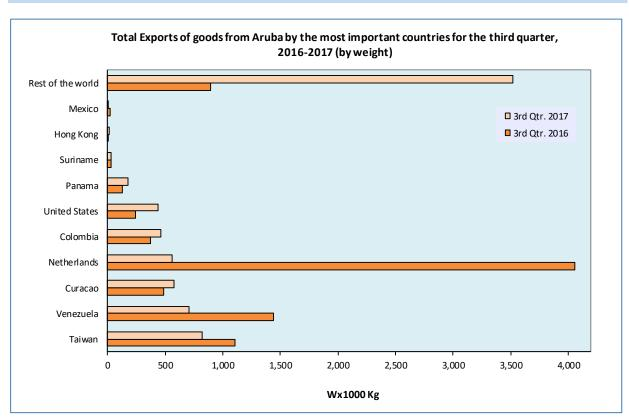
5,463.3

Source: Central Bureau of Statistics Aruba

22.5

853.4

6,936.5



0.6

3,519.6

7,294.3

544.9

1,831.1



#### 1.g.3. Exports of goods from Aruba by the most important countries by section for the third quarter, 2016 (in value)

|           |                  |                     |        |         | V x1000 Afl | . (in value) |           |       |                   |                            |
|-----------|------------------|---------------------|--------|---------|-------------|--------------|-----------|-------|-------------------|----------------------------|
|           |                  |                     |        |         | Export fro  | om Aruba     |           |       |                   |                            |
|           | United<br>States | Netherlands         | Panama | Curacao | Taiwan      | Hong Kong    | Venezuela | China | Rest of the world | Total Export<br>from Aruba |
| 01        | 3.8              | 80.1                | 6.3    | 3.2     |             | 226.7        | 99.5      | 330.8 | 43.4              | 793.8                      |
| 02        | 0.2              |                     |        | 1.8     |             |              | 367.5     |       | 5.9               | 375.3                      |
| 03        |                  | 76.5                |        |         |             |              | 253.6     |       | 0.0               | 330.1                      |
| 04        | 100.8            | 0.4                 | 5.4    | 209.2   |             |              | 903.8     |       | 11.3              | 1,230.8                    |
| 05        | 11.2             | 169.2               | 0.0    | 0.4     |             |              | 41.4      |       | 46.6              | 268.7                      |
| 06        | 396.7            | 547.2               | 1.8    | 41.3    |             |              | 146.2     |       | 77.9              | 1,211.1                    |
| 07        | 146.8            | 65.5                | 0.0    | 9.4     |             |              | 483.6     | 0.0   | 15.0              | 720.3                      |
| 08        | 40.3             | 0.2                 | 360.7  | 0.0     |             |              | 0.3       |       | 444.4             | 845.8                      |
| 09        | 4.2              |                     |        | 16.1    |             |              | 2.7       |       | 0.8               | 23.8                       |
| 10        | 37.6             | 0.6                 | 0.2    | 26.8    |             |              | 20.6      |       | 9.1               | 94.8                       |
| 11        | 25.2             | 2.1                 | 10.3   | 1.6     |             |              | 187.3     |       | 71.0              | 297.4                      |
| 12        | 8.2              | 0.1                 |        | 0.7     |             |              | 6.0       |       | 1.9               | 16.9                       |
| 13        | 2.6              | 0.6                 |        | 26.2    |             |              | 4.1       |       | 1.4               | 34.8                       |
| 14        | 3,803.9          | 3.2                 | 0.6    |         |             |              |           |       | 0.6               | 3,808.3                    |
| 15        | 13.6             | 257.4               |        | 68.2    | 2,121.7     |              | 13.9      | 164.3 | 142.4             | 2,781.7                    |
| 16        | 812.4            | 228.0               | 5.7    | 37.2    | 0.3         | 0.2          | 1,258.9   | 19.6  | 755.1             | 3,117.2                    |
| 17        | 258.2            | 439.4               | 0.1    | 147.8   |             |              | 50.4      |       | 88.7              | 984.6                      |
| 18        | 832.1            | 37.0                | 34.9   | 2.0     |             |              | 0.1       |       | 12.1              | 918.2                      |
| 19        |                  |                     |        |         |             |              |           |       | 3.0               | 3.0                        |
| 20        | 114.7            | 172.8               | 20.8   | 58.1    |             |              | 154.1     | 0.0   | 50.0              | 570.5                      |
| 21        | 422.1            | 1,049.7             | 283.6  | 143.3   |             |              | 5.4       |       | 48.9              | 1,952.9                    |
| Total     | 7,034.4          | 3,129.7             | 730.3  | 793.1   | 2,122.0     | 226.8        | 3,999.4   | 514.7 | 1,829.4           | 20,379.7                   |
| Source: ( | Central Bureau d | of Statistics Aruba |        |         |             |              |           |       |                   |                            |

1.g.4. Exports of goods from Aruba by the most important countries by section for the third quarter, 2017 (in value)

|       |                  |             |         |         | V x1000 Afl | . (in value) |           |       |                   |                            |
|-------|------------------|-------------|---------|---------|-------------|--------------|-----------|-------|-------------------|----------------------------|
|       |                  |             |         |         | Export fro  | om Aruba     |           |       |                   |                            |
|       | United<br>States | Netherlands | Panama  | Curacao | Taiwan      | Hong Kong    | Venezuela | China | Rest of the world | Total Export<br>from Aruba |
| 01    | 17.0             | 44.2        |         | 9.8     |             | 185.6        | 10.7      | 132.2 | 4.3               | 403.8                      |
| 02    |                  |             |         | 8.8     |             | 11.3         | 186.1     | 2.0   | 0.0               | 208.2                      |
| 03    | 5.2              | 72.4        |         |         |             |              | 9.0       |       |                   | 86.5                       |
| 04    | 118.4            | 63.9        | 231.8   | 213.1   |             |              | 74.7      |       | 147.2             | 849.0                      |
| 05    | 1.4              | 0.0         | 0.0     | 0.1     |             |              | 35.9      |       | 4.4               | 41.8                       |
| 06    | 890.9            | 719.2       | 28.4    | 128.8   |             | 697.5        | 14.9      |       | 241.1             | 2,720.7                    |
| 07    | 18.6             | 120.0       |         | 3.5     |             |              | 44.2      |       | 20.0              | 206.3                      |
| 08    | 7.2              | 0.2         |         | 0.0     |             |              | 0.1       |       | 161.7             | 169.2                      |
| 09    | 42.3             |             |         | 3.5     |             |              | 0.0       |       | 172.2             | 218.0                      |
| 10    | 98.4             | 0.0         | 0.2     | 55.2    | 37.3        |              | 3.3       |       | 42.1              | 236.6                      |
| 11    | 59.2             | 0.7         | 17.9    | 12.2    |             | 0.2          | 21.1      | 0.4   | 22.3              | 134.0                      |
| 12    | 7.9              |             |         | 6.7     |             |              | 12.6      |       |                   | 27.3                       |
| 13    | 8.1              |             |         | 14.4    |             |              | 0.2       |       | 0.7               | 23.5                       |
| 14    | 3,385.0          |             |         |         |             |              |           |       | 1.8               | 3,386.7                    |
| 15    | 64.9             | 31.2        | 20.9    | 207.1   | 1,241.9     |              | 18.8      | 176.0 | 7,320.8           | 9,081.6                    |
| 16    | 612.5            | 1.3         | 583.0   | 558.9   | 0.1         | 0.1          | 212.8     | 0.1   | 273.1             | 2,241.8                    |
| 17    | 205.0            | 105.5       |         | 66.6    |             |              | 35.4      |       | 125.6             | 538.1                      |
| 18    | 582.5            | 10.8        |         | 49.4    | 0.0         |              | 0.5       |       | 262.6             | 905.6                      |
| 19    |                  |             |         |         |             |              |           |       |                   |                            |
| 20    | 96.2             | 87.3        | 197.0   | 42.0    |             |              | 25.8      | 0.0   | 65.2              | 513.5                      |
| 21    | 334.9            | 543.8       | 393.3   | 68.7    |             |              | 6.7       |       | 245.4             | 1,592.9                    |
| Total | 6,555.5          | 1,800.3     | 1,472.5 | 1,448.7 | 1,279.3     | 894.7        | 712.7     | 310.7 | 9,110.4           | 23,584.9                   |



#### 1.g.5. Exports of goods from Aruba by the most important countries by section for the third quarter, 2016 (by weight)

| W | x1000 | kσ | (hv | wei | øht) |
|---|-------|----|-----|-----|------|
|   |       |    |     |     |      |

|       | Export from Aruba |           |                  |         |             |        |       |           |                      |                         |
|-------|-------------------|-----------|------------------|---------|-------------|--------|-------|-----------|----------------------|-------------------------|
| _     | Taiwan            | Venezuela | United<br>States | Curacao | Netherlands | Panama | China | Hong Kong | Rest of the<br>world | Total Export from Aruba |
| 01    |                   | 19.5      | 0.1              | 0.3     | 4.0         | 0.1    | 6.0   | 4.8       | 7.2                  | 42.0                    |
| 02    |                   | 320.2     | 0.0              | 0.5     |             |        |       |           | 0.1                  | 320.8                   |
| 03    |                   | 126.5     |                  |         | 160.1       |        |       |           | 0.0                  | 286.5                   |
| 04    |                   | 362.6     | 7.5              | 167.8   | 0.0         | 1.8    |       |           | 0.6                  | 540.4                   |
| 05    |                   | 5.3       | 144.1            | 0.1     | 2,620.7     | 0.0    |       |           | 535.7                | 3,306.0                 |
| 06    |                   | 40.6      | 6.5              | 1.6     | 4.5         | 0.1    |       |           | 8.1                  | 61.4                    |
| 07    |                   | 61.6      | 0.5              | 1.1     | 1.0         | 0.0    | 0.0   |           | 1.2                  | 65.4                    |
| 08    |                   | 0.0       | 1.5              | 0.0     | 0.0         | 1.9    |       |           | 2.4                  | 5.8                     |
| 09    |                   | 0.9       | 2.1              | 2.0     |             |        |       |           | 3.7                  | 8.7                     |
| 10    |                   | 3.2       | 3.4              | 11.2    | 0.2         | 0.0    |       |           | 0.9                  | 18.9                    |
| 11    |                   | 27.0      | 0.4              | 0.1     | 0.1         | 0.1    |       |           | 8.4                  | 36.0                    |
| 12    |                   | 7.1       | 0.1              | 0.0     | 0.0         |        |       |           | 1.3                  | 8.6                     |
| 13    |                   | 1.5       | 0.1              | 113.5   | 0.2         |        |       |           | 0.4                  | 115.6                   |
| 14    |                   |           | 0.5              |         | 0.0         | 0.0    |       |           | 0.0                  | 0.5                     |
| 15    | 1,086.0           | 7.6       | 8.2              | 2.4     | 213.1       |        | 60.2  |           | 67.1                 | 1,444.5                 |
| 16    | 0.0               | 125.2     | 38.1             | 1.4     | 45.9        | 0.0    | 3.0   | 0.0       | 177.1                | 390.8                   |
| 17    |                   | 23.5      | 14.1             | 9.0     | 20.9        | 0.0    |       |           | 10.5                 | 78.0                    |
| 18    |                   | 0.0       | 1.2              | 0.0     | 0.1         | 0.0    |       |           | 0.1                  | 1.4                     |
| 19    |                   |           |                  |         |             |        |       |           | 0.0                  | 0.0                     |
| 20    |                   | 20.3      | 1.1              | 5.9     | 9.1         | 0.3    | 0.0   |           | 4.3                  | 41.0                    |
| 21    |                   | 1.9       | 14.3             | 7.2     | 55.4        | 80.2   |       |           | 5.1                  | 164.2                   |
| Total | 1,086.0           | 1,154.7   | 243.7            | 324.1   | 3,135.4     | 84.5   | 69.2  | 4.8       | 834.1                | 6,936.5                 |

Source: Central Bureau of Statistics Aruba

#### 1.g.6. Exports of goods from Aruba by the most important countries by section for the third quarter, 2017 (by weight)

W x1000 kg (by weight)

|       |        |           |                  |         | Export fro  | m Aruba |       |           |                   |                            |
|-------|--------|-----------|------------------|---------|-------------|---------|-------|-----------|-------------------|----------------------------|
|       | Taiwan | Venezuela | United<br>States | Curacao | Netherlands | Panama  | China | Hong Kong | Rest of the world | Total Export<br>from Aruba |
| 01    |        | 2.4       | 1.5              | 0.3     | 1.2         |         | 5.2   | 6.1       | 1.0               | 17.5                       |
| 02    |        | 182.1     |                  | 0.4     |             |         | 0.0   | 1.1       | 0.0               | 183.7                      |
| 03    |        | 7.9       | 45.7             |         | 64.2        |         |       |           |                   | 117.8                      |
| 04    |        | 68.9      | 61.0             | 173.0   | 5.8         | 24.7    |       |           | 57.7              | 391.3                      |
| 05    |        | 11.1      | 0.1              | 0.1     | 0.0         | 0.0     |       |           | 0.1               | 11.3                       |
| 06    |        | 2.2       | 16.8             | 1.3     | 6.1         | 1.2     |       | 3.5       | 3.9               | 35.0                       |
| 07    |        | 27.8      | 2.2              | 0.5     | 7.5         |         |       |           | 3.4               | 41.3                       |
| 08    |        | 0.0       | 0.1              | 0.0     | 0.0         |         |       |           | 0.6               | 0.7                        |
| 09    |        | 0.1       | 142.0            | 0.3     |             |         |       |           | 60.0              | 202.4                      |
| 10    | 300.0  | 0.5       | 3.3              | 25.1    | 0.0         | 0.1     |       |           | 240.8             | 569.7                      |
| 11    |        | 9.7       | 0.9              | 1.0     | 0.1         | 0.1     | 0.0   | 0.0       | 7.4               | 19.2                       |
| 12    |        | 18.5      | 0.0              | 0.6     |             |         |       |           |                   | 19.1                       |
| 13    |        | 0.1       | 0.1              | 2.3     |             |         |       |           | 0.1               | 2.6                        |
| 14    |        |           | 0.4              |         |             |         |       |           | 0.0               | 0.4                        |
| 15    | 524.0  | 15.8      | 48.8             | 14.8    | 78.2        | 0.9     | 20.2  |           | 2,458.7           | 3,161.3                    |
| 16    | 0.0    | 82.6      | 63.5             | 95.2    | 0.1         | 12.7    | 0.0   | 0.0       | 92.1              | 346.2                      |
| 17    |        | 19.5      | 35.7             | 9.6     | 5.1         |         |       |           | 18.7              | 88.5                       |
| 18    | 0.0    | 0.1       | 0.5              | 0.0     | 0.3         |         |       |           | 0.7               | 1.6                        |
| 19    |        |           |                  |         |             |         |       |           |                   |                            |
| 20    |        | 15.8      | 1.7              | 3.3     | 10.3        | 6.4     | 0.0   |           | 9.0               | 46.3                       |
| 21    |        | 2.7       | 12.9             | 9.9     | 45.5        | 112.6   |       |           | 23.9              | 207.4                      |
| Total | 824.0  | 467.5     | 437.1            | 337.7   | 224.3       | 158.6   | 25.4  | 10.7      | 2,978.1           | 5,463.3                    |



#### 1.g.7. Exports of goods from Free Zone Aruba by the most important countries by section for the third quarter, 2016 (in value)

|       |          |           |         |                              | V x1000 Afl    | . (in value)  |         |         |                      |   |
|-------|----------|-----------|---------|------------------------------|----------------|---------------|---------|---------|----------------------|---|
|       |          |           |         |                              | Export from Fr | ee Zone Aruba | а       |         |                      |   |
|       | Colombia | Venezuela | Curacao | Korea<br>Republic<br>(South) | Netherlands    | Panama        | Surinam | Uruguay | Rest of the<br>world | Total Export<br>from Free Zone<br>Aruba |
| 01    | 0.3      |           |         |                              |                |               |         |         |                      | 0.3                                     |
| 02    |          | 7.2       |         |                              |                |               |         |         |                      | 7.2                                     |
| 03    | 6.4      | 0.0       | 0.1     |                              |                |               |         |         |                      | 6.5                                     |
| 04    | 6,925.6  | 4,797.2   | 3,242.9 |                              |                | 694.7         | 460.6   | 461.6   | 380.8                | 16,963.4                                |
| 05    |          |           |         |                              |                |               |         |         |                      |   |
| 06    |          | 0.9       |         |                              |                |               |         |         |                      | 0.9                                     |
| 07    |          | 2.0       |         |                              |                |               |         |         |                      | 2.0                                     |
| 08    |          |           |         |                              |                |               |         |         |                      |   |
| 09    |          |           |         |                              |                |               |         |         |                      |   |
| 10    |          |           |         |                              |                |               |         |         |                      |   |
| 11    |          |           |         |                              |                |               |         |         | 3.7                  | 3.7                                     |
| 12    |          |           | 3.4     |                              |                |               |         |         | 5.2                  | 8.6                                     |
| 13    |          |           |         |                              |                |               |         |         |                      |   |
| 14    |          |           |         |                              |                |               |         |         |                      |   |
| 15    |          |           |         |                              | 2,760.0        |               |         |         | 125.0                | 2,885.0                                 |
| 16    |          |           | 1.5     |                              |                |               |         |         |                      | 1.5                                     |
| 17    |          |           |         |                              |                |               |         |         |                      |   |
| 18    |          |           |         |                              |                |               |         |         |                      |   |
| 19    |          |           |         |                              |                |               |         |         |                      |   |
| 20    | 2.6      |           | 0.2     |                              |                |               |         |         |                      | 2.8                                     |
| 21    |          |           |         |                              |                |               |         |         |                      |   |
| Total | 6,934.9  | 4,807.3   | 3,248.1 |                              | 2,760.0        | 694.7         | 460.6   | 461.6   | 514.7                | 19,881.9                                |

Source: Central Bureau of Statistics Aruba

#### 1.g.8. Exports of goods from Free Zone Aruba by the most important countries by section for the third quarter, 2017 (in value)

|         |                  |                    |         |                              | V x1000 Af     | l. (in value) |         |         |                      |   |
|---------|------------------|--------------------|---------|------------------------------|----------------|---------------|---------|---------|----------------------|---|
|         |                  |                    |         |                              | Export from Fr | ree Zone Arub | a       |         |                      |   |
|         | Colombia         | Venezuela          | Curacao | Korea<br>Republic<br>(South) | Netherlands    | Panama        | Surinam | Uruguay | Rest of the<br>world | Total Export<br>from Free Zone<br>Aruba |
| 01      | 25.0             |                    |         |                              |                |               |         |         |                      | 25.0                                    |
| 02      |                  |                    |         |                              |                |               |         |         |                      |   |
| 03      | 17.7             | 0.4                |         |                              |                |               |         |         |                      | 18.2                                    |
| 04      | 8,630.6          | 3,453.8            | 2,218.4 |                              |                | 358.9         | 124.8   |         | 244.7                | 15,031.1                                |
| 05      |                  |                    |         |                              |                |               |         |         |                      |   |
| 06      |                  | 12.6               |         |                              |                |               |         |         |                      | 12.6                                    |
| 07      |                  | 25.3               |         |                              |                |               |         |         |                      | 25.3                                    |
| 08      |                  |                    |         |                              |                |               |         |         |                      |   |
| 09      |                  |                    |         |                              |                |               |         |         |                      |   |
| 10      |                  |                    |         |                              |                |               |         |         |                      |   |
| 11      |                  |                    |         |                              |                |               |         |         |                      |   |
| 12      |                  |                    | 2.4     |                              |                |               |         |         |                      | 2.4                                     |
| 13      |                  |                    |         |                              |                |               |         |         |                      |   |
| 14      |                  |                    |         |                              |                |               |         |         |                      |   |
| 15      |                  | 0.8                |         | 1,695.0                      | 1,035.0        |               |         |         |                      | 2,730.8                                 |
| 16      |                  | 0.5                | 10.7    |                              |                |               |         |         |                      | 11.2                                    |
| 17      |                  |                    |         |                              |                |               |         |         |                      |   |
| 18      |                  | 0.7                |         |                              |                |               |         |         |                      | 0.7                                     |
| 19      |                  |                    |         |                              |                |               |         |         |                      |   |
| 20      | 0.5              |                    | 0.4     |                              |                |               |         |         |                      | 0.9                                     |
| 21      |                  |                    |         |                              |                |               |         |         |                      |   |
| Total   | 8,673.8          | 3,494.0            | 2,231.9 | 1,695.0                      | 1,035.0        | 358.9         | 124.8   |         | 244.7                | 17,858.1                                |
| Source. | Central Rureau o | f Statistics Aruba |         |                              |                |               |         |         |                      |   |



1.g.9. Exports of goods from Free Zone Aruba by the most important countries by section for the third quarter, 2016 (by weight)

|       |          |           |             |         | W x1000 kg     | (by weight)                  |         |         |                      |   |
|-------|----------|-----------|-------------|---------|----------------|------------------------------|---------|---------|----------------------|---|
|       |          |           |             |         | Export from Fr | ee Zone Arub                 | a       |         |                      |   |
|       | Colombia | Venezuela | Netherlands | Curacao | Panama         | Korea<br>Republic<br>(South) | Uruguay | Surinam | Rest of the<br>world | Total Export<br>from Free Zone<br>Aruba |
| 01    | 0.0      |           |             |         |                |                              |         |         |                      | 0.0                                     |
| 02    |          | 5.7       |             |         |                |                              |         |         |                      | 5.7                                     |
| 03    | 1.3      | 0.0       |             | 0.0     |                |                              |         |         |                      | 1.3                                     |
| 04    | 342.6    | 282.7     |             | 161.5   | 41.6           |                              | 27.7    | 26.2    | 16.1                 | 898.5                                   |
| 05    |          |           |             |         |                |                              |         |         |                      |   |
| 06    |          | 0.2       |             |         |                |                              |         |         |                      | 0.2                                     |
| 07    |          | 0.3       |             |         |                |                              |         |         |                      | 0.3                                     |
| 08    |          |           |             |         |                |                              |         |         |                      |   |
| 09    |          |           |             |         |                |                              |         |         |                      |   |
| 10    |          |           |             |         |                |                              |         |         |                      |   |
| 11    |          |           |             |         |                |                              |         |         | 0.0                  | 0.0                                     |
| 12    |          |           |             | 0.1     |                |                              |         |         | 0.1                  | 0.2                                     |
| 13    |          |           |             |         |                |                              |         |         |                      |   |
| 14    |          |           |             |         |                |                              |         |         |                      |   |
| 15    |          |           | 920.0       |         |                |                              |         |         | 20.0                 | 940.0                                   |
| 16    |          |           |             | 0.0     |                |                              |         |         |                      | 0.0                                     |
| 17    |          |           |             |         |                |                              |         |         |                      |   |
| 18    |          |           |             |         |                |                              |         |         |                      |   |
| 19    |          |           |             |         |                |                              |         |         |                      |   |
| 20    | 0.4      |           |             | 0.0     |                |                              |         |         |                      | 0.4                                     |
| 21    |          |           |             |         |                |                              |         |         |                      |   |
| Total | 344.3    | 288.8     | 920.0       | 161.7   | 41.6           |                              | 27.7    | 26.2    | 36.2                 | 1,846.5                                 |

Source: Central Bureau of Statistics Aruba

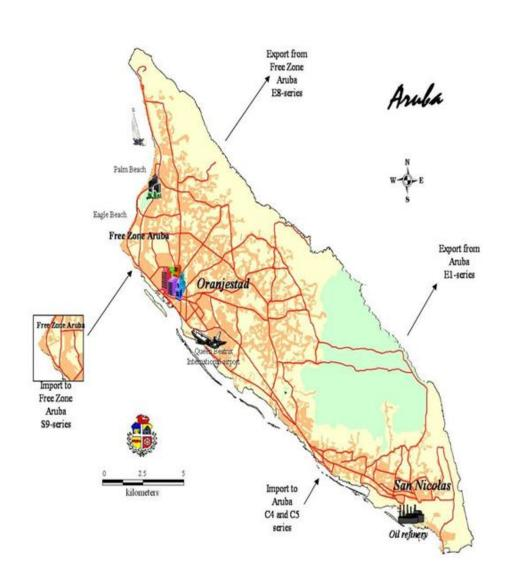
#### 1.g.10. Exports of goods from Free Zone Aruba by the most important countries by section for the third quarter, 2017 (by weight)

|       |          |           |             |         | W x1000 kg     | g (by weight)                |         |         |                      |   |
|-------|----------|-----------|-------------|---------|----------------|------------------------------|---------|---------|----------------------|---|
|       |          |           |             |         | Export from Fr | ee Zone Arub                 | a       |         |                      |   |
| ,     | Colombia | Venezuela | Netherlands | Curacao | Panama         | Korea<br>Republic<br>(South) | Uruguay | Surinam | Rest of the<br>world | Total Export<br>from Free Zone<br>Aruba |
| 01    | 1.7      |           |             |         |                |                              |         |         |                      | 1.7                                     |
| 02    |          |           |             |         |                |                              |         |         |                      |   |
| 03    | 2.8      | 0.1       |             |         |                |                              |         |         |                      | 2.8                                     |
| 04    | 445.2    | 232.9     |             | 234.9   | 16.1           |                              |         | 9.4     | 14.9                 | 953.3                                   |
| 05    |          |           |             |         |                |                              |         |         |                      |   |
| 06    |          | 4.2       |             |         |                |                              |         |         |                      | 4.2                                     |
| 07    |          | 3.5       |             |         |                |                              |         |         |                      | 3.5                                     |
| 08    |          |           |             |         |                |                              |         |         |                      |   |
| 09    |          |           |             |         |                |                              |         |         |                      |   |
| 10    |          |           |             |         |                |                              |         |         |                      |   |
| 11    |          |           |             |         |                |                              |         |         |                      |   |
| 12    |          |           |             | 0.1     |                |                              |         |         |                      | 0.1                                     |
| 13    |          |           |             |         |                |                              |         |         |                      |   |
| 14    |          |           |             |         |                |                              |         |         |                      |   |
| 15    |          | 0.0       | 335.0       |         |                | 530.0                        |         |         |                      | 865.0                                   |
| 16    |          | 0.1       |             | 0.0     |                |                              |         |         |                      | 0.2                                     |
| 17    |          |           |             |         |                |                              |         |         |                      |   |
| 18    |          | 0.0       |             |         |                |                              |         |         |                      | 0.0                                     |
| 19    |          |           |             |         |                |                              |         |         |                      |   |
| 20    | 0.1      |           |             | 0.1     |                |                              |         |         |                      | 0.1                                     |
| 21    |          |           |             |         |                |                              |         |         |                      |   |
| Total | 449.7    | 240.9     | 335.0       | 235.1   | 16.1           | 530.0                        |         | 9.4     | 14.9                 | 1,831.1                                 |



# Imports to Aruba and Free Zone Aruba &

### **Exports from Aruba and Free Zone Aruba**





#### **II. Explanatory Notes**

#### 1. Trade Data

The collection of data through Customs administration conform ASYCUDA is a computerized customs management system which covers most foreign trade procedures. The system handles manifests and customs declarations, accounting procedures, and warehousing manifest and suspense procedures. The program registers approximately 10.000 documents per month. In order to report findings on a timely basis, the CBS publishes preliminary quarterly data. The revised data will be published in the annual FTS publication.

#### 2. Trade Flows

CBS is utilizing the International General Trade System for the processing and publication of all import and export data by commodities and by country for the island of Aruba.<sup>1</sup>

There are two types of movements at the free zone: S9 for goods that arrive from abroad and are stored and E4 for goods exported from Aruba into the free zone. These goods leave the free zone either as a transit good (E8) or an import into Aruba (C48.). By definition, these transactions belong to the Special Trade as well as the General Trade. For many reasons, certain goods are excluded, such as monetary gold, securities, bank notes, coins in circulation and postal items; and goods consigned by a government to its armed forces and diplomatic representatives abroad including Embassies, Consulates, Kabinet van Nederlandse-Antilliaanse en Arubaans Zaken (KABNA), Kabinet of the Governor and Marinierskazerne. These goods are excluded from the foreign trade statistics according to United Nations recommendations. Certain commodities are also excluded from this publication because of specific statistical thresholds or lack of data. Since the introduction of the Harmonized system codification, in 2009, it has become possible to publish part of the mineral fuels (category 27) import and export. Import of Crude oil and butane is excluded from the trade elements of mineral fuels. The export of crude oil, kerosene, gasoline, gas, propane and butane is also excluded from the trade elements of mineral fuels. Before 2009, all mineral fuels were excluded.

#### 3. Partner Countries

In the case of import, the partner country is the country of consignment or provenance from which goods are dispatched to Aruba without any commercial transaction in intermediate countries. In case of export, the partner country is the country of final destination known at the time of dispatching the goods. The tables by country show the most important countries of the trade value by section for each transaction type for the current quarter. These top countries represent the total transactions by Section.

#### 4. Commodity and Country classification

The Harmonized System for Aruba covers 5914 eight-digit commodity codes. The first two digits of the code are universally recognized product codes. The remaining six digits further divide the categories into the specific commodities. For publication purposes, Aruba uses 21 sections to clearly organize these product groups. Until December 2008, the Asycuda coding system was used by the Customs department of Aruba.

#### 5. Values and Quantities

The value of the goods equals the value of the commodity at the place and time it crosses the border. The basis for valuation is cost, insurance & freight (c.i.f.) for import and free on board (f.o.b.) for export. All values are in thousands of Aruban Florins (\$1=Afl. 1.79) (Vx1000 Afl) and quantities are expressed as net weight in thousands of kilos (Wx1000 kg). Blanks on values or quantities indicate that there was no transaction for that commodity code.

#### 6. Tables

Definitions of tables are shown in the upper left-hand corner of each table.

#### 7. Large companies

Large companies refers to the following companies: Valero, Arugas, Web, Elmar and Setar

#### 8. Air-transport

All transactions taking place at the custom office at the airport are considered as "air-transport".

<sup>&</sup>lt;sup>1</sup> Total Imports and Total Exports include all goods entering or leaving the economic territory of Aruba, respectively. The economic territory of Aruba comprises Aruba (the free circulation area) and the Free Zone Aruba. This is consistent with the General Trade System.



Annex III: **Harmonized Commodity Group Codes Classification by Sections and Categories** 

01. Live animals and other animal products

01.01 Live animals

01.02 Meat

01.03 Fish and seafood

01.04 Dairy products

01.05 Animals other

02. Vegetable products

02.06 Live plants

02.07 Vegetables

02.08 Fruit

02.09 Coffee and tea, mate and spices product

02.10 Grains

02.11 Flour

02.12 Oil seeds and oleaginous fruits

02.13 Vegetable substances

02.14 Other food product

03. Fats and oils

03.15 Fats and oils

04. Food products

04.16 Meat and fish preparations

04.17 Sugar

04.18 Cocoa

04.19 Cereal preparations

04.20 Vegetable preparations

04.21 Other food products

04.22 Beverages

04.23 Feeding stuff for animals

04.24 Tobacco

05. Mineral products

05.25 Salt, sand stone and cement

05.26 Metal-ore

05.27 Petrochemical products

06. Chemical products

06.28 Inorganic chemical products

06.29 Organic chemical products

06.30 Pharmaceutical products

06.31 Fertilizers

06.32 Paint, varnish and ink

06.33 Perfumery and cosmetic preparations

06.34 Soap

06.35 Albumen and glue

06.36 Gunpowder and explosives

06.37 Photographic equipment and supplies

06.38 Various chemistry

07. Artificial plastic elements

07.39 Plastic materials and (synthetic) resin

07.40 Rubber

08. Skins, hides, leather and peltry

08.41 Hides, skins and leather

08.42 Leather goods and traveling articles

08.43 Fur and imitation-fur

09. Wood, charcoal and woodwork

09.44 Wood

09.45 Cork

09.46 Wattle work and basketwork

10. Materials for the manufacture of paper, paperwork

10.47 Materials for the manufacture of paper

10.48 Paper and cardboard

10.49 Bookstore articles and graphic art

11. Textile fibers and articles

11 50 Silk

11.51 Wool, yarn, textile and crin

11.52 Cotton

11.53 Other vegetable textile fibers

11.54 Synthetic fiber

11.55 Synthetic staple fiber

11.56 Wadding and felt, rope as well as

work thereof

11.57 Carpet

11.58 Special textile tufted and embroidery

11.59 Textile, technical articles of textile

11.60 Knitted and crocheted fabrics

11.61 Clothing of knitted and crocheted fabric

11.62 Other clothing

11.63 Rags

12. Footwear, headgear and umbrellas

12.64 Footwear

12.65 Headgear

12.66 Umbrella's and walking-stick

12.67 Feather, fluff and artificial flowers

13. Works of stone, gypsum, cement, asbestos

13.68 Works of stone, gypsum and cement

13.69 Ceramic products

13.70 Glass and glassware

14. Real pearls (natural) and other precious stones

14.71 Pearls, precious stones and coins

15. Base metals and derivate works

15.72 Cast iron, iron and steel

15.73 Works of cast iron, iron and steel

15.74 Copper

15.75 Nickel

15.76 Aluminum

15.77 Magnesium and beryllium

15.78 Lead

15 79 7inc

15.80 Tin

15.81 Other base metals

15.82 Tools, utensils, cutlery and crockery

15.83 Works of base metals



19. Arms and ammunition

### Harmonized Commodity Group Codes Classification by Sections and Categories

#### 16. Machinery and (electro technical) equipment

(new & renewed)

 ${\bf 16.84}\ Reactors, machinery\ and\ mechanical\ appliances$ 

16.85 Machines, electrical appliances

20. Miscellaneous manufactured articles

 $20.94 \; \text{Furniture, articles for lighting and} \\$ 

construction work

19.93 Arms and ammunition

20.95 Toys, games and sports requisites;

parts and accessories thereof

20.96 Miscellaneous manufactured articles

#### 17. Transport equipment

17.86 Rolling stock

 $17.87 \; \text{Cars, motorcycles and cycles}$ 

 $17.88 \ A viation \ and \ space \ travel$ 

17.89 Navigation

#### 18. Optical instruments, apparatus and equipment

18.90 Instruments

18.91 Clockwork

18.92 Musical instruments

#### 21. Works of art, collectors pieces and antiques

21.97 Works of art, collectors' pieces & antiques

21.99 Furniture to be removed



|     |           |                    | (1000 Afl. (in valu          | W x1000 kg (by weight) |                    |                              |              |  |
|-----|-----------|--------------------|------------------------------|------------------------|--------------------|------------------------------|--------------|--|
|     | Year      | Import to<br>Aruba | Import to Free<br>Zone Aruba | Total Import           | Import to<br>Aruba | Import to Free<br>Zone Aruba | Total Import |  |
| 1st | Qtr. 2007 | 460,857            | 34,410                       | 495,267                | 183,192            | 4,816                        | 188,008      |  |
|     | Qtr. 2007 | 429,664            | 31,041                       | 460,705                | 161,234            | 4,435                        | 165,670      |  |
| 3rd | Qtr. 2007 | 450,173            | 28,314                       | 478,487                | 193,575            | 2,601                        | 196,175      |  |
| 4th | Qtr. 2007 | 534,176            | 25,205                       | 559,381                | 202,853            | 2,440                        | 205,293      |  |
|     | Year 2007 | 1,874,870          | 118,970                      | 1,993,840              | 740,854            | 14,292                       | 755,146      |  |
| 1st | Qtr. 2008 | 484,993            | 38,009                       | 523,002                | 158,419            | 2,878                        | 161,297      |  |
| 2nd |           | 398,539            | 32,041                       | 430,580                | 141,548            | 3,186                        | 144,735      |  |
| 3rd | Qtr. 2008 | 490,990            | 50,750                       | 541,740                | 147,954            | 4,371                        | 152,325      |  |
| 4th | Qtr. 2008 | 516,644            | 18,367                       | 535,012                | 142,200            | 2,765                        | 144,965      |  |
|     | Year 2008 | 1,891,166          | 139,167                      | 2,030,334              | 590,121            | 13,200                       | 603,322      |  |
| 1st | Qtr. 2009 | 480,612            | 33,881                       | 514,493                | 164,157            | 4,289                        | 168,446      |  |
| 2nd | Qtr. 2009 | 403,805            | 49,552                       | 453,356                | 253,843            | 11,017                       | 264,860      |  |
| 3rd | Qtr. 2009 | 518,881            | 40,590                       | 559,471                | 141,302            | 5,428                        | 146,731      |  |
| 4th | Qtr. 2009 | 478,864            | 50,297                       | 529,161                | 167,285            | 4,017                        | 171,301      |  |
|     | Year 2009 | 1,882,162          | 174,320                      | 2,056,481              | 726,587            | 24,751                       | 751,338      |  |
| 1st | Qtr. 2010 | 384,966            | 53,692                       | 438,658                | 148,906            | 3,872                        | 152,778      |  |
| 2nd | Qtr. 2010 | 392,163            | 51,001                       | 443,164                | 122,510            | 2,946                        | 125,455      |  |
| 3rd | Qtr. 2010 | 415,999            | 29,384                       | 445,383                | 149,881            | 1,588                        | 151,469      |  |
| 4th | Qtr. 2010 | 532,494            | 53,733                       | 586,227                | 96,181             | 3,028                        | 99,209       |  |
|     | Year 2010 | 1,725,622          | 187,810                      | 1,913,432              | 517,478            | 11,434                       | 528,911      |  |
| 1st | Qtr. 2011 | 527,509            | 41,512                       | 569,020                | 92,042             | 2,007                        | 94,049       |  |
| 2nd | Qtr. 2011 | 470,693            | 58,887                       | 529,580                | 87,607             | 2,894                        | 90,500       |  |
| 3rd | Qtr. 2011 | 505,717            | 48,927                       | 554,644                | 96,446             | 2,486                        | 98,932       |  |
| 4th | Qtr. 2011 | 601,084            | 41,684                       | 642,769                | 449,365            | 2,488                        | 451,853      |  |
|     | Year 2011 | 2,105,003          | 191,010                      | 2,296,013              | 725,460            | 9,875                        | 735,334      |  |
| 1st | Qtr. 2012 | 483,488            | 50,184                       | 533,672                | 125,888            | 2,655                        | 128,544      |  |
| 2nd | Qtr. 2012 | 463,292            | 58,063                       | 521,355                | 189,102            | 2,681                        | 191,783      |  |
| 3rd | Qtr. 2012 | 483,627            | 69,502                       | 553,129                | 146,237            | 3,442                        | 149,679      |  |
| 4th | Qtr. 2012 | 586,021            | 56,681                       | 642,702                | 276,727            | 2,827                        | 279,554      |  |
|     | Year 2012 | 2,016,428          | 234,430                      | 2,250,858              | 737,954            | 11,605                       | 749,560      |  |
| 1st | Qtr. 2013 | 487,526            | 64,848                       | 552,374                | 184,252            | 3,486                        | 187,738      |  |
| 2nd | Qtr. 2013 | 480,580            | 87,019                       | 567,599                | 120,976            | 4,187                        | 125,163      |  |
| 3rd | Qtr. 2013 | 511,326            | 34,075                       | 545,401                | 232,833            | 2,230                        | 235,062      |  |
| 4th | Qtr. 2013 | 603,171            | 63,770                       | 666,941                | 185,959            | 3,157                        | 189,116      |  |
|     | Year 2013 | 2,082,603          | 249,712                      | 2,332,315              | 724,020            | 13,060                       | 737,079      |  |
| 1st | Qtr. 2014 | 482,261            | 48,378                       | 530,639                | 195,551            | 2,381                        | 197,932      |  |
| 2nd | Qtr. 2014 | 472,825            | 45,150                       | 517,976                | 178,360            | 1,911                        | 180,272      |  |
| 3rd | Qtr. 2014 | 536,528            | 28,563                       | 565,091                | 163,201            | 1,095                        | 164,296      |  |
| 4th | Qtr. 2014 | 615,543            | 28,935                       | 644,478                | 181,146            | 1,520                        | 182,666      |  |
|     | Year 2014 | 2,107,158          | 151,026                      | 2,258,184              | 718,258            | 6,907                        | 725,165      |  |
| 1st | Qtr. 2015 | 466,417            | 47,474                       | 513,891                | 124,467            | 1,756                        | 126,223      |  |
| 2nd | Qtr. 2015 | 466,576            | 18,329                       | 484,905                | 134,459            | 1,090                        | 135,550      |  |
| 3rd | Qtr. 2015 | 493,025            | 35,988                       | 529,013                | 167,802            | 1,398                        | 169,200      |  |
| 4th | Qtr. 2015 | 540,965            | 17,170                       | 558,135                | 133,806            | 1,270                        | 135,076      |  |
|     | Year 2015 | 1,966,984          | 118,960                      | 2,085,944              | 560,534            | 5,514                        | 566,048      |  |
| 1st | Qtr. 2016 | 448,421            | 11,929                       | 460,351                | 158,618            | 1,136                        | 159,754      |  |
| 2nd | Qtr. 2016 | 451,647            | 17,862                       | 469,509                | 149,182            | 1,611                        | 150,792      |  |
| 3rd | Qtr. 2016 | 480,159            | 25,143                       | 505,303                | 125,245            | 2,349                        | 127,595      |  |
| 4th | Qtr. 2016 | 561,671            | 25,762                       | 587,433                | 164,218            | 2,331                        | 166,549      |  |
|     | Year 2016 | 1,941,899          | 80,697                       | 2,022,596              | 597,264            | 7,426                        | 604,690      |  |
| 1st | Qtr. 2017 | 480,594            | 22,938                       | 503,532                | 150,209            | 1,749                        | 151,958      |  |
| 2nd | Qtr. 2017 | 481,031            | 19,761                       | 500,792                | 149,929            | 1,647                        | 151,575      |  |
| 3rd | Qtr. 2017 | 474,513            | 19,224                       | 493,738                | 151,250            | 1,791                        | 153,041      |  |
| 4th | Qtr. 2017 |                    |                              |                        |                    |                              |              |  |
|     | Year 2017 | 1,436,138          | 61,924                       | 1,498,062              | 451,388            | 5,186                        | 456,574      |  |

Source: Central Bureau of Statistics Aruba

Afl. 1.00=\$0.558

Source: Central Bureau Statistics Aruba, Foreign Trade Statistics

<sup>1)</sup> Import according to General Trade System, 2) years 2000-2008 excluding mineral fuels.

<sup>1)</sup> Import according to General Trade System, 2) years 2009-2017 excluding crude oil & butane.

All Data after 2015 is provisional.

Due to lack of information, the weight and value of some components of mineral products are derived from the actual amount of excises and import duties paid and an extrapolated average estimate based on past actual outcomes (since 4th Qtr. 2016)



### Annex V: Total Export<sup>1)</sup> of goods from Aruba, 2007-2017<sup>2)</sup>, in value and by weight

|     |           | V  | x1000 Afl. (in valu | W x1000 kg (by weight) |                    |                              |              |  |
|-----|-----------|--|---------------------|------------------------|--------------------|------------------------------|--------------|--|
|     | Year      | Import to Import to Free<br>Aruba Zone Aruba |                     | Total Import           | Import to<br>Aruba | Import to Free<br>Zone Aruba | Total Import |  |
| 1c+ | Qtr. 2007 | 8,638  | 23,142              | 31,781                 | 1,982              | 5,160                        | 7,142        |  |
|     | Qtr. 2007 | 15,513                                       | 22,671              | 38,184                 | 5,132              | 4,463                        | 9,596        |  |
| 3rd | Qtr. 2007 | 13,039                                       | 24,948              | 37,986                 | 2,861              | 2,069                        | 4,929        |  |
| 4th | Qtr. 2007 | 18,480                                       | 48,798              | 67,278                 | 2,650              | 4,327                        | 6,977        |  |
| 401 | Year 2007 | 55,670                                       | 119,559             | 175,229                | 12,625             | 16,019                       | 28,644       |  |
| 1st | Qtr. 2008 | 9,756  | 23,057              | 32,814                 | 2,196              | 1,381                        | 3,578        |  |
|     | Qtr. 2008 | 21,311                                       | 28,366              | 49,677                 | 6,163              | 3,223                        | 9,386        |  |
| 3rd | Qtr. 2008 | 16,467                                       | 35,637              | 52,103                 | 4,275              | 4,389                        | 8,664        |  |
| 4th | Qtr. 2008 | 7,148  | 37,031              | 44,180                 | 1,837              | 2,723                        | 4,560        |  |
|     | Year 2008 | 54,682                                       | 124,091             | 178,774                | 14,471             | 11,716                       | 26,188       |  |
| 1st | Qtr. 2009 | 11,719                                       | 23,182              | 34,901                 | 3,349              | 3,104                        | 6,453        |  |
|     | Qtr. 2009 | 14,030                                       | 37,332              | 51,362                 | 2,800              | 10,457                       | 13,257       |  |
| 3rd | Qtr. 2009 | 14,807                                       | 59,818              | 74,626                 | 3,102              | 6,249                        | 9,351        |  |
| 4th | Qtr. 2009 | 11,679                                       | 70,420              | 82,099                 | 3,170              | 4,945                        | 8,115        |  |
|     | Year 2009 | 52,235                                       | 190,752             | 242,988                | 12,421             | 24,755                       | 37,176       |  |
| 1st | Qtr. 2010 | 10,423                                       | 40,420              | 50,842                 | 3,260              | 3,105                        | 6,364        |  |
|     | Qtr. 2010 | 10,873                                       | 47,080              | 57,953                 | 3,235              | 3,186                        | 6,421        |  |
| 3rd | Qtr. 2010 | 12,673                                       | 38,055              | 50,728                 | 3,531              | 2,180                        | 5,710        |  |
| 4th | Qtr. 2010 | 8,068  | 55,467              | 63,535                 | 3,898              | 2,496                        | 6,394        |  |
|     | Year 2010 | 42,037                                       | 181,022             | 223,058                | 13,924             | 10,967                       | 24,889       |  |
| 1st | Qtr. 2011 | 7,813  | 51,636              | 59,449                 | 2,729              | 3,812                        | 6,541        |  |
|     | Qtr. 2011 | 22,666                                       | 62,846              | 85,512                 | 4,324              | 4,685                        | 9,009        |  |
| 3rd | Qtr. 2011 | 15,291                                       | 48,630              | 63,921                 | 3,835              | 3,605                        | 7,440        |  |
| 4th | Qtr. 2011 | 15,593                                       | 46,300              | 61,892                 | 4,011              | 3,648                        | 7,659        |  |
|     | Year 2011 | 61,363                                       | 209,412             | 270,774                | 14,899             | 15,750                       | 30,649       |  |
| 1st | Qtr. 2012 | 15,684                                       | 52,028              | 67,712                 | 4,465              | 4,061                        | 8,526        |  |
|     | Qtr. 2012 | 19,038                                       | 46,165              | 65,203                 | 3,798              | 3,213                        | 7,011        |  |
| 3rd | Qtr. 2012 | 18,223                                       | 63,471              | 81,694                 | 4,267              | 4,633                        | 8,900        |  |
| 4th | Qtr. 2012 | 26,622                                       | 68,292              | 94,913                 | 7,411              | 4,890                        | 12,301       |  |
|     | Year 2012 | 79,567                                       | 229,956             | 309,522                | 19,941             | 16,797                       | 36,738       |  |
| 1st | Qtr. 2013 | 24,602                                       | 47,739              | 72,341                 | 5,950              | 4,403                        | 10,352       |  |
|     | Qtr. 2013 | 19,924                                       | 55,797              | 75,721                 | 4,098              | 4,201                        | 8,299        |  |
| 3rd | Qtr. 2013 | 16,108                                       | 59,731              | 75,839                 | 3,913              | 4,464                        | 8,376        |  |
| 4th | Qtr. 2013 | 15,580                                       | 60,812              | 76,392                 | 3,484              | 3,983                        | 7,467        |  |
|     | Year 2013 | 76,214                                       | 224,079             | 300,293                | 17,445             | 17,051                       | 34,494       |  |
| 1st |           | 10,880                                       | 20,383              | 31,262                 | 2,662              | 2,337                        | 4,999        |  |
|     | Qtr. 2014 | 18,425                                       | 44,994              | 63,418                 | 4,973              | 1,621                        | 6,594        |  |
| 3rd | Qtr. 2014 | 18,418                                       | 24,731              | 43,149                 | 5,588              | 1,376                        | 6,964        |  |
| 4th | Qtr. 2014 | 13,712                                       | 46,852              | 60,564                 | 4,853              | 1,798                        | 6,651        |  |
|     | Year 2014 | 61,435                                       | 136,959             | 198,394                | 18,076             | 7,131                        | 25,207       |  |
| 1st | Qtr. 2015 | 12,575                                       | 21,681              | 34,256                 | 2,799              | 1,239                        | 4,038        |  |
|     | Qtr. 2015 | 15,414                                       | 20,097              | 35,510                 | 2,669              | 1,023                        | 3,691        |  |
|     | Qtr. 2015 | 16,140                                       | 20,293              | 36,433                 | 4,648              | 1,040                        | 5,688        |  |
| 4th | Qtr. 2015 | 13,198                                       | 22,818              | 36,016                 | 1,622              | 1,547                        | 3,169        |  |
|     | Year 2015 | 57,327                                       | 84,888              | 142,215                | 11,737             | 4,849                        | 16,587       |  |
| 1st | Qtr. 2016 | 14,826                                       | 19,189              | 34,015                 | 2,244              | 1,452                        | 3,696        |  |
|     | Qtr. 2016 | 27,959                                       | 17,433              | 45,392                 | 4,175              | 1,450                        | 5,625        |  |
|     | Qtr. 2016 | 20,380                                       | 19,882              | 40,262                 | 6,936              | 1,847                        | 8,783        |  |
| 4th |           | 19,222                                       | 29,600              | 48,822                 | 3,771              | 2,747                        | 6,518        |  |
|     | Year 2016 | 82,387                                       | 86,103              | 168,490                | 17,126             | 7,496                        | 24,622       |  |
| 1st | Qtr. 2017 | 18,547                                       | 15,886              | 34,433                 | 4,498              | 1,506                        | 6,004        |  |
|     | Qtr. 2017 | 24,894                                       | 16,659              | 41,553                 | 4,109              | 1,623                        | 5,732        |  |
| 3rd |           | 23,585                                       | 17,858              | 41,443                 | 5,463              | 1,831                        | 7,294        |  |
| 4th |           | -,   | ,                   | , -                    | -,                 | ,                            | ,            |  |
|     | Year 2017 | 67,027                                       | 50,402              | 117,429                | 14,071             | 4,960                        | 19,030       |  |

Source: Central Bureau of Statistics Aruba

Afl. 1.00=\$0.558

 $<sup>^{1)}</sup>$  Export according to General Trade System,  $^{2)}$  years 2006-2008 excluding mineral fuels.

<sup>1)</sup> Export according to General Trade System, 2) years 2009-2017 excluding crude oil, kerosene, gasoline, gas, propane & butane. All Data after 2015 is provisional.